Appendix 16.1 Contamination Assessment Report

M74 Junction 5, Raith

Contamination Assessment Report

Mouchel Fairhurst JV

Ellismuir Way Tannochside Park Uddingston G71 5PW

T 01698 802 850F 01698 803 542

December 2006

In association with

SiAS 37 Manor Place Edinburgh EH3 7EB Young Associates 75 Trafalgar Lane Leith EH6 4DQ

Document Control Sheet

Project Title M7	4 Junction 5, Raith
------------------	---------------------

Document Title Contamination Assessment Report

Report No M8MFJV/50

Revision 03

- Status Final
- Control Date 19 December 2006

Record of Issue

Issue	Status	Author	Date	Check	Date	Authorised	Date
01		I Hughes	Oct	J Heather	Oct	R Ireland	Oct
01 Draft	Thughes	2006	Uneather	2006	TTTEIdilu	2006	
02	Final Draft	I Hughes	Nov	J Heather	Nov	R Ireland	Nov
02	Tina Dian	W Huston	2006	orieatilei	2006	TTTEIdilu	2006
03	Final	I Hughes	Dec	J Heather	Dec	R Ireland	Dec
		W Huston	2006		2006		2006

Distribution

Organisation	Contact	Copies
Transport Scotland	J. Blewett	1
MouchelFairhurst	M. Hodgson	1
WA Fairhurst	R Ireland / M McLaughlin	1

Contents

Doc	cument Control Sheet	1
Cor	ntents	2
1	Introduction and Brief	3
2	Recent Ground Investigation	4
3	Qualitative Risk Assessment and Conceptual Site Model	6
4	Quantitative Risk Assessment	10
5	Tier 2 Quantitative Risk Assessment	15
6	Waste Classification of the Excavated Soils	18
7	Conclusions and Recommendations	19
8	References	21

Appendix 1 – Drawings

Appendix 2 – Principles of Environmental Risk Assessment

Appendix 3 – Dilution Factors and Remedial Target Concentrations

Appendix 4 – Hazardous Waste Classification procedure

1 Introduction and Brief

MouchelFairhurst Joint Venture (MFJV) was appointed by Transport Scotland as Employer's Representative for the proposed upgrading of the M74 Junction 5, Raith. Part of this upgrading proposes the option of a major underpass to carry traffic flows from the A725 beneath the existing M74. As part of their brief, MFJV designed and supervised a ground investigation to identify geotechnical constraints to the construction of the proposed scheme, under a future Design and Build contract. In addition to this general requirement, MFJV was specifically tasked to provide a geotechnical and geochemical interpretative report. This report details the interpretation of the geochemical results of the recent ground investigation at Junction 5, Raith. This report should be read in conjunction with "Desk Study Report M74 Junct 5, Raith" and report "M74 Raith Interchange Geotechnical Interpretative Report on Construction of Underpass" which provide a detailed explanation and interpretation of geotechnical issues.

This report presents a qualitative and quantitative assessment and interpretation of the soil, groundwater and surface water quality at Junction 5, Raith, identifying the potential impacts that the proposed construction will present to human health and the water environment.

Construction of the underpass walls and excavation between them to form the base slab will require a substantial dewatering exercise to be designed and implemented. Groundwater and surface water quality at Raith has proved to be generally poor. Therefore, a Quantitative Risk Assessment (QRA) has been undertaken to evaluate the acceptability of discharging the waters arising from the dewatering exercise into surface waters (ponds, ditches and the River Clyde). The QRA bases its evaluation on the dilution of contaminants in the surface waters and use of remedial target concentrations to ensure that surface waters are not polluted.

Furthermore, a Hazardous Waste classification exercise has been undertaken. Localised contamination has been encountered on site where an estimated 170,000m³ of soils will be excavated with the likelihood of a proportion of re-use on site.

2 Recent Ground Investigation

2.1 Summary of chemical sampling and testing

This section presents the chemical results obtained during the recent ground investigation exercise.

Based on the findings of the geotechnical desk study report M8MFJV/05, the main sources of contamination considered were sidings, railway lines and collieries (including old mineworkings). Chemical sampling and testing associated with these sources is discussed below.

2.2 Soil sampling and testing

The purpose of the soil sampling was to provide data on the presence and distribution of potential contamination at the site. Based on the historical use of the land in the vicinity of the site, potential sources of contamination were targeted. Seven soil samples from trial pits excavated in the location of former railway lines and sidings to the north-east of the site were collected for testing. Fifty additional soil samples were collected at variable depths from different boreholes and trial pits across the site on a non targeted basis. These samples were analysed for a range of contaminants among which the most relevant were heavy metals, additional inorganics, PAH and TPH.

The complete set of soil chemical testing results is contained in the Raeburn Factual Report ⁽⁴⁾.

2.3 Groundwater sampling and testing

Groundwater samples were taken from sixteen borehole locations across the site in order to determine the groundwater quality. Some samples were taken during drilling operations, and some were collected once well installations were constructed. The groundwater samples collected from each borehole were analysed for heavy metals, other inorganics, pH, sulphate, PAH and TPH.

During the ground investigation (GI) artesian groundwater conditions were encountered in the north-east of the site. These conditions prevented some boreholes from being drilled to rockhead depth, highlighting the potential difficulties that will be encountered while excavating the area of the proposed underpass. Since the presence of artesian groundwater will affect the progress of the excavation works, it has been proposed to pump out the water from the excavation works area and discharge it to surface water. This likely strategy prompted an extension to the GI to include surface water samples in order to assess the impact of the groundwater discharge into the surface water surrounding the site, as it was anticipated that the pumped water may be from contaminated mine waters.

2.4 Surface water sampling and testing

In order to determine the quality of the surface waters thirteen samples were collected and tested for a range of contaminants including heavy metals, other inorganics, pH, sulphate, PAH and TPH. These samples included some of the surrounding ponds, ditches, standing water and the River Clyde, for detailed locations of the surface water sampling exercise refer to Drawing No. M8MFJV.ST3.G.1303 in Appendix 1.

The geochemical results of the investigation are contained in the Raeburn Factual Report ⁽⁴⁾. All the recent and past exploratory holes and monitoring positions are shown on Drawing No. M8MFJV.ST3.G.1301-1302 in Appendix 1. The most recent have the suffix "4BH".

3 Qualitative Risk Assessment and Conceptual Site Model

The Conceptual Site Model (CSM) developed for this study is based on the findings of the recent ground investigation and the proposed development of the M74 Junction 5, Raith.

The CSM identifies pollutant linkages. The risks associated with these linkages are assessed in table 3.1. The principles of environmental risk assessment are presented in Appendix 2.

3.1.1 Receptor Characterisation

<u>Humans</u>

End users/construction and maintenance workers

The Water environment

Surface waters in the surrounding area are considered to be the main receptors, principally the River Clyde.

Property 199

The fabric of the underpass at Junction 5, Raith

3.1.2 Source Characterisation

The principle historical sources of contamination at the site are assumed to be former sidings, railway lines, collieries and flooded mineworkings in the surrounding area. These sources have been updated following recent investigations and are as follows:

Affecting Human Health

- Elevated localised levels of heavy metals in groundwater
- Elevated localised concentrations of specific PAHs in groundwater
- Elevated localised concentrations of specific PAHs and TPH in soil

Affecting the Water Environment

- Elevated localised levels of heavy metals in groundwater
- Elevated localised concentrations of specific PAHs in groundwater

Affecting Buildings and Services

Localised elevated concentrations of sulphate in soil and groundwater

3.1.3 Pathway Characterisation

<u>Humans</u>

- Inhalation of dusts or vapours
- Ingestion of contaminated soil by hand to mouth activity
- Dermal contact with contaminated soils and waters

The Water Environment

- Discharge of contaminated groundwater into surface waters
- Run-off from the site surface entering surface water courses near the site
- Leaching of contaminants from the soil migrating vertically or laterally to groundwater beneath the site
- Movement of dissolved contaminants in soil pore water
- Movement of contaminants via groundwater to surface water bodies

Property

 Direct contact of concrete with localised elevated concentrations of sulphate in soil and groundwater

3.1.4 Pollutant linkages and Risk Assessment

<u>Humans</u>

The development will consist of the construction of an underpass to carry traffic flows from the A275 beneath the existing M74 Junction 5, Raith. The underpass walls and internal road will provide hard cover, which will effectively break the pathway between the contamination sources and end users by creating a physical barrier that will prevent contact between the receptor and the source of contamination.

Construction workers will remain at risk during the construction phase and potentially during any further maintenance work by dermal contact and subsequent ingestion. The risk may be mitigated by adoption of appropriate systems of work, which minimise exposure and by the use of PPE (gloves, overalls, etc.).

No water supplies for drinking purposes will be present.

Buildings, Property and Services

Buried concrete structures may be subject to attack from contamination in the soil. Analytical soil chemistry should be assessed in accordance with BRE Special Digest 1:2005 (3rd Edition) for appropriate concrete specification, to prevent damage.

Services placed at or near the water table and in contaminated soil may create preferential pathways for the flow of contaminated waters. This can be prevented by

placing services in clean soils, well above the water table or, if this is not possible, backfilling trenches with clean cohesive soils. This will have the added advantage of ensuring future maintenance workers do not encounter ground contamination.

The Water Environment

There is localised contaminated groundwater (with heavy metals and PAH) present on site; however, chemical analysis of the surface water (ponds, ditches and the River Clyde) surrounding the site have shown similar levels of heavy metals and PAH, to those recorded in groundwater.

The groundwater beneath the site is not considered a receptor for the purposes of this report. The River Clyde is considered the final receptor of the drained and discharged contaminated groundwater.

Run-off entering surface water courses near the site will be minimal and controlled by drainage systems, therefore no assessment of this potential pollutant linkage is required.

Leaching of contaminants from the soil migrating vertically or laterally to groundwater beneath the site is not considered a significant pollutant linkage since the contamination with heavy metals and PAH is minimal and localised. Movement of dissolved contaminants in soil pore water will be minimal since the contamination is localised across the site.

Table 1 presents a summary of the current qualitative risk assessment and Conceptual Site Model at M74 Junction 5, Raith.

The possibility of the pumping operation mobilising contaminated groundwater is real and is discussed later.

Table 1 Current Qualitative Risk Assessment and Conceptual Site Model

Sources	Pathway	Receptor(s)	Assessment	Severity	Likelihood	Risk	Further Action
						rating	Required
Localised soil	Ingestion, dermal contact	Humans: maintenance and construction workers	Direct contact with potential contamination is likely during construction works.	High	High	High	Safe systems of work to minimise exposure and appropriate PPE to be used
and groundwater contamination	Inhalation, ingestion, dermal contact	Humans: end users	In the tunnel and motorway the pathway to human receptors from potential contamination will be broken by hard standing.	High	Low	Low	No
with heavy metals, PAH, TPH and	Direct contact	Buried concrete structures	Concrete foundations will come into contact with and may be affected by potentially aggressive contaminants within the soil and groundwater.	High	Moderate	Moderate	Yes - Assessment using BRE Special Digest 1:2005 (3 rd Ed)
Sulphate	Discharge of groundwater into the surface waters	The river Clyde, ponds and ditches	Groundwater discharge will negatively impact the River Clyde and surface ponds in light of their present poor quality	High	High	High	Yes – Tier 2 Quantitative Risk Assessment

<u>Risk Ratings</u> High -

The available information indicates a significant possibility of harm to a receptor requiring further investigation, assessment or treatment.

Moderate - The available information indicates a potential for significant harm to a receptor requiring further investigation and assessment.

Low - The available information does not indicate a significant potential for harm to a receptor requiring further investigation. This does not indicate zero risk

4 Quantitative Risk Assessment

4.1 Tier 1 Quantitative risk assessment (QRA)

A Tier 1 QRA has been undertaken to determine the significance of the concentrations of all recorded contaminants within the soil, groundwater and surface water. The concentrations were compared with a range of appropriate assessment criteria.

4.2 Assessment criteria

The screening criteria used to assess the quality of groundwater at Raith were based on an ecological assessment in light of the proposed developments and are detailed as follows:

4.2.1 Groundwater and surface water assessment criteria

- Environmental Quality Standards (EQS) List for Freshwater (2004)
- Dutch RIVM report 711710 023 (2001) SRCeco values for groundwater
- Maryland Clean-up standards (2001)
- The Water Supply (Water Quality) (Scotland) Regulations (2001)

The River Clyde is considered to be the significant surface water receptor, and, in the first instance UK EQS values are used to assess the risks posed to this receptor. In the absence of EQS values, screening values from sources detailed above were used. A range of EQS values are provided for certain inorganic determinands, based on the bicarbonate content (HCO₃⁻) of the water. A chemical analysis for bicarbonate content (HCO₃⁻) from samples indicates a range of 279mg/l to 903mg/l for groundwaters and 238mg/l to 287mg/l for site surface waters. A water sample taken from the River Clyde, recorded a bicarbonate content (HCO₃⁻) of 99mg/l. Therefore, the appropriate EQS values have been selected based on the site specific bicarbonate content data.

PAH concentrations were assessed against the Dutch RIVM SRCeco. When EQS values or Dutch RIVM SRCeco values are not published the Water Supply (Water Quality) (Scotland) Regulations (2006) and Maryland Clean-up Standards were used for some inorganic and organic contaminants. TPH concentrations were assessed against the former Drinking Water Standard. It is important to mention that drinking water standards were used only in complete absence of ecological assessment criteria.

4.3 Chemical results

4.3.1 Groundwater results

Table 2 presents a summary of the contaminants in the groundwater that exceeded their respective assessment criteria. The complete set of groundwater chemical testing results is contained in the Raeburn Factual Report ⁽⁴⁾.

The results presented in Table 2 highlights the inorganic and organic compounds that recorded elevated concentrations when compared with the assessment criteria based on site specific bicarbonate levels of greater than 250mg/l (279mg/l to 903mg/l).

It is evident that the groundwater quality within the site is relatively poor, with elevated aluminium, manganese, magnesium, benzo(a)pyrene and indeno(123-cd)pyrene widespread across the site. A detailed review of the results indicates that groundwater contamination by iron, chloride, sulphate, TPH, anthracene, and fluoranthene is localised. The limit of detection for Free Cyanide is higher than the assessment criteria and therefore it must be conservatively assumed that Free Cyanide is a risk to the environment.

In accordance with White Young Green's chemistry assessment ⁽¹¹⁾, the water analysis indicates that the groundwater appears to be contaminated with pyrite oxidation products. White Young Green's assessment concludes that the concentrations recorded indicate that the groundwater has been in minor contact with coal measures strata, as opposed to higher concentrations that would positively indicate that the groundwater had been in contact with old coal mine workings.

Determinand	Number of Samples	Assessment Criteria (AC) mg/l	Min conc. In samples mg/l	Max conc. In samples mg/l	No. of Samples Exceeding
Aluminium	11	0.015 ⁽¹⁾	<0.01	0.14	7 (64%)
Iron	9	1 ⁽¹⁾	<0.01	1.36	1 (11%)
Copper	12	0.001 ^(1a) 0.028 ^(1b)	<0.002	<0.02	12 (100%)* 0 (0%)
Chromium	12	0.005 ^(1a) 0.05 ^(1b)	<0.002	<0.002 0.031	
Lead	12	0.004 ^(1a) 0.02 ^(1b)	<0.006	<0.02	58 (7%) 0 (0%)
Manganese	9	0.030 ⁽¹⁾	0.04	0.47	9 (100%)
Zinc	11	0.008 ^(1a) 0.05 ^(1b)	<0.01	0.05	11 (100%)* 0 (0%)
Magnesium	8	50 ⁽³⁾	14	95	6 (75%)
Chloride	8	250 ⁽¹⁾	21.4	330	2 (25%)
Sulphate	11	400 ⁽¹⁾	30	405	1 (9%)

Table 2 Summary of the Groundwater Analysis Results

Determinand	Number of Samples	Assessment Criteria (AC) mg/l	Min conc. In samples mg/l	Max conc. In samples mg/l	No. of Samples Exceeding
Cyanide free	9	0.001 ⁽¹⁾	<0.05	<0.05	9 (100%)*
Anthracene	9	0.00002 ⁽¹⁾	<0.00001	<0.00005	1 (8%)
Fluoranthene	9	0.00002 ⁽¹⁾	<0.00001	<0.00005	2 (22%)
Benzo(a)pyrene	9	0.00003 ⁽¹⁾	<0.00001	<0.00009	6 (67%)
Indeno(123-cd)pyrene	9	0.000036 ⁽²⁾	<0.00001	0.00011	6 (67%)
PAH sum of 4 [#]	9	0.0001 ⁽³⁾	0.00003	0.00031	6 (67%)
TPH	11	0.01 ⁽⁴⁾	<0.01	0.07	8 (73%)

⁽¹⁾ Environmental Quality Standards (EQS) List for Freshwater (2004)

(1a) Environmental Quality Standards (EQS) List for Freshwater (0 - 50mg CaCO₃/I values) (2004)

(1b) Environmental Quality Standards (EQS) List for Freshwater (> 250mg CaCO₃/I values) (2004)

⁽²⁾ Dutch RIVM report 711710 023 (2001) SRCeco values for groundwater

⁽³⁾ The Water Supply (Water Quality) (Scotland) Regulations (2001)

⁽⁴⁾ UK Drinking Water Inspectorate Regulations (1989)

[#] PAH sum of 4 includes: benzo(b,k)fluoranthene, benzo(ghi)perylene and indeno(123-cd)pyrene

* Exceeds as Limit of Detection above Assessment Criteria.

4.3.2 Surface water results

Table 3 presents a summary of the contaminants in surface waters that exceeded their respective assessment criteria. The complete set of groundwater chemical testing results is contained in the Raeburn Factual Report ⁽⁴⁾.

The results presented in Table 3 highlights the inorganic and organic compounds that recorded elevated concentrations when compared with their respective assessment criteria based on site specific bicarbonate levels of 200mg/l to 250mg/l (for ponds and ditches) and 50mg/l to 100mg/l (for the River Clyde).

In general, the main, widespread contaminants exceeding the assessment criteria in the surface waters (ponds and ditches) are aluminium, lead, manganese, anthracene, fluoranthene, benzo(a)pyrene, indeno(123-cd)pyrene and PAH (sum of 4). Iron, sodium and ammonia contaminations locally exceeded their respective assessment criteria in ponds and ditches. The limits of detection for free cyanide, lead, anthracene, fluoranthene, benzo(a)pyrene, indeno(123-cd)pyrene and PAH (sum of 4) are higher than the assessment criteria and therefore it must be conservatively assumed these determinands pose a risk to the environment.

The water hardness of the ponds and ditches is higher than in the River Clyde. This will have the effect of making most metallic contaminants less mobile, therefore reducing the impact of these contaminants on the water environment.

The surface water results presented in Table 3 are similar to that of the groundwater beneath the site, and in some specific cases (e.g. manganese) surface waters recorded higher concentrations for contaminants than the groundwater.

Table 3 Summary of Surface Water Results.

Determinand	Ditch 1	Ditch 2	Ditch 4	Ditch 3	Pond 1 (SSSI)	Pond 4	Pond 5	Standing 1	River Clyde 2	A.C.
Aluminium (mg/l)	0.10	0.10	0.08	0.10	0.08	0.16	0.09	0.28	0.11	0.015 ⁽¹⁾
Copper (mg/l)	<0.02	<0.02	<0.02	<0.02	0.004	0.02	<0.02	<0.02	<0.002	0.01 ^(1a) * 0.028 ^(1b)
Lead (mg/l)	<0.025	<0.025	<0.025	<0.025	<0.002	<0.025	<0.025	<0.025	0.002	0.01 ^(1a) * 0.02 ^(1b) *
Iron (mg/l)	0.15	0.14	0.07	0.09	0.11	0.28	0.18	3.64	0.31	1 ⁽¹⁾
Manganese (mg/l)	0.15	0.39	0.67	0.69	0.30	1.00	0.04	0.20	0.08	0.030 ⁽¹⁾
Sodium (mg/l)	36	61	128	135	90	185	30	11	19	170 ⁽¹⁾
Ammonia (mg/l)	0.22	0.20	0.47	0.18	0.69	0.34	0.31	3.65	<0.05	0.5 ⁽³⁾
Cyanide free (mg/l)	<0.05	<0.05	<0.05	<0.05	<0.05	<0.05	<0.05	<0.05	<0.05	0.001 ⁽¹⁾ *
Anthracene (ug/l)	<0.05	<0.05	<0.05	<0.05	<0.05	<0.05	<0.05	<0.05	<0.01	0.02 ⁽¹⁾ *
Fluoranthene (ug/l)	<0.05	<0.05	<0.05	<0.05	0.07	<0.05	<0.05	<0.05	<0.01	0.02 ⁽¹⁾ *
Benzo(a)pyrene (ug/l)	<0.05	<0.05	<0.05	<0.05	<0.05	<0.05	<0.05	<0.05	<0.01	0.03 ⁽¹⁾ *
Indeno(123-cd)pyrene (ug/l)	<0.05	<0.05	<0.05	<0.05	<0.01	<0.05	<0.05	<0.05	<0.01	0.036 ⁽²⁾ *
PAH sum of 4 [#] (ug/l)	<0.15	<0.15	<0.15	<0.15	<0.15	<0.15	<0.15	<0.15	<0.15	0.10 ⁽³⁾ *

⁽¹⁾ Environmental Quality Standards (EQS) List for Freshwater (2004)
 ⁽¹⁾ Environmental Quality Standards (EQS) List for Freshwater (50 - 100mg CaCO₃/I values) (2004)
 ^(1a) Environmental Quality Standards (EQS) List for Freshwater (200 - 250mg CaCO₃/I values) (2004)
 ^(1b) Environmental Quality Standards (EQS) List for Freshwater (200 - 250mg CaCO₃/I values) (2004)
 ⁽²⁾ Dutch RIVM report 711710 023 (2001) SRCeco values for groundwater
 ⁽³⁾ The Water Supply (Water Quality) (Scotland) Regulations (2006)
 [#] PAH sum of 4 includes: benzo(b,k)fluoranthene, benzo(ghi)perylene and indeno(123-cd)pyrene
 * Exceeds as Limit of Detection above Assessment Criteria.

A.C. = Assessment Criteria

River Clyde 2 location is upstream the location of the site

4.4 Discussion of Results

The results obtained from the chemical testing of groundwater and surface water samples across the site have enabled a better understanding of the environmental conditions on the site. The results of the water testing indicate that neither the ponds, the ditches, the River Clyde nor the groundwater are of particularly high quality. The contaminants which exceed the relevant assessment criteria vary and some of the elevated values in the surface waters are low in the groundwater and vice versa. This correlates with the OGI report ⁽¹⁰⁾ which indicates that the regional groundwater flow (and hence the groundwater quality) beneath the site is in connectivity with the River Clyde via base flow.

In order to undertake the excavation works and in light of the artesian conditions present on site, widespread reduction in the groundwater levels will be required by dewatering. Discharging this water to surface water requires detailed assessment, planning and consent. The dilution effect in the surface water has been calculated (see Section 5.0) and remedial target concentrations determined to evaluate the feasibility of direct discharge into the surface waters.

The proposed development will also involve the excavation of soil containing localised heavy metals and PAH contamination. A waste classification exercise has been undertaken (Section 6.0) to determine whether the excavated soils will constitute a hazardous waste. Hazardous wastes cannot be reused on site unless a waste management license is in place. Non-hazardous materials may be reused on site if geotechnically suitable and they do not create pollutant linkages. However, an exemption from Waste Management Licensing will be required for these works.

5 Tier 2 Quantitative Risk Assessment

5.1 General

Consideration has been given to the discharge of the abstracted groundwater to the River Clyde and recharge to the local ponds. The R&D 20 methodology has been used to assess both these impacts and the results are presented below.

5.2 Calculation of Dilution Factors (DF) and development of Remedial Target Concentrations for groundwater discharge into the River Clyde

Hydrogeological studies by OGI indicate that groundwater must be abstracted at a rate of between 100l/s and 150l/s continuously to depress the water table to the level required. The OGI report ⁽¹⁰⁾ also indicates that the regional groundwater flow beneath the site is in connectivity with the River Clyde via base flow. Therefore, the relatively small abstraction of groundwater and direct discharge to the River Clyde during dewatering operations, relative to the overall base flow input, should not result in a significant change to the natural hydrogeological conditions.

To demonstrate this, the dilution occurring within the River Clyde has been calculated for each contaminant applying the R&D 20 methodology, assuming a discharge rate of 150l/s directly into the river.

A summary of Tier 2 calculations for dilution factors and remedial target concentrations is presented in Appendix 3.

5.3 Impact of groundwater discharge into the River Clyde

The R&D 20 assessment demonstrates that the discharge of groundwater at 150l/s at the recorded concentrations for the majority of analysed contaminants would not significantly impact the overall water quality of the River Clyde. However, the assessment has highlighted two contaminants (TPH and Aluminium) that require further consideration.

The existing, background concentrations of Aluminium within the River Clyde (0.11mg/l) already exceed the EQS for Aluminium (0.015mg/l), and therefore a significant increase to this would be unacceptable. Based on calculations using the R&D 20 methodology, it has been identified that the proposed groundwater discharge of 150 l/s containing the maximum recorded Aluminium concentration of 0.14mg/l, would increase the overall Aluminium concentration in the River Clyde by only 0.5% to 0.1106 mg/l. Furthermore, the R&D 20 calculations are based on the published "low flow" (95th percentile) value and hence the above assessment is conservative. It also assumes a long term discharge with no allowance for the relatively short term nature of the construction. Therefore, the increase in Aluminium loading in the River Clyde, due to a groundwater discharge of 150l/s is not considered to be significant.

The TPH results for the River Clyde were recorded below the laboratory limit of detection of 0.01mg/l. As a worst case approach, the limit of detection was selected as the background concentration of TPH. There is no EQS for TPH and therefore the UK Drinking Water Standard of 0.01mg/l has been adopted as a conservative assessment criterion. The maximum concentration of TPH recorded in the groundwater was 0.07mg/l, and based on the assessment using the R&D 20 methodology; it has been demonstrated that a groundwater discharge of 150 l/s, would marginally increase the overall TPH concentration in the River Clyde to 0.011 mg/l.

If the actual TPH concentrations within the River Clyde prove to be marginally less than the limit of detection for TPH (say 0.008mg/l) then a discharge of 150 l/s at 0.07mg/l would be diluted to below the adopted assessment criteria. Again, the R&D 20 calculations are based on the published "low flow" (95th percentile) value and hence the above assessment is conservative as it assumes a long term discharge with no allowance for the relatively short term nature of the construction. The mean flow in the river is significantly higher (five times) than the "low" flow rate. Therefore, the increase in TPH loading in the River Clyde, due to a groundwater discharge of 150l/s is not considered to be significant.

Consultation with SEPA has yet to take place in order to ascertain that the above conclusions meet with regulatory approval. Should SEPA disagree with the above assessment and request that the quality of groundwater discharge is improved prior to discharge then pre-treatment is an option. It is anticipated that this treatment will take the form of physical and chemical measures such as sand filtration and Granular Activated Carbon (GAC) filtration to remove dissolved and/or free phase contamination. Preliminary discussions with water treatment specialists suggest that treatment would be possible, but the general view was that treatment to such low levels would not normally be required.

5.4 Calculation of Dilution Factors (DF) and development of Remedial Target Concentrations for of recharge of ponds using abstracted groundwater

In order to proceed with the excavation works, the groundwater must be lowered during construction which might lead to a depletion of the water level in the ponds surrounding Junction 5 (Pond 1 (SSSI) and Pond 5). Accordingly, these ponds must be recharged to compensate for any such water loss.

An assessment was undertaken using the R&D 20 methodology, considering a relatively low recharge range of 1I/s with the low flow rate in the burn (ditches) and ponds set as 4.3I/s. The low flow in the burn was determined using methodology for ungauged sites outlined in Institute of Hydrology, Report 108 – Low Flow Estimation in the United Kingdom (1992).

A summary of Tier 2 calculations for dilution factors and remedial target concentrations is presented in Appendix 3.

5.5 Impact of recharge of ponds using abstracted groundwater

Assessments have demonstrated that even at a low recharge rate of 1l/s, recharging the surface ponds (Pond 1 (SSSI) and Pond 5) with the abstracted groundwater does not allow sufficient dilution to take place, particularly for contaminants such as aluminium, benzo(a)pyrene, PAH (sum of 4) and TPH. In this case, water from pumping wells will require pre-treatment in the same manner as described above, prior to being reused to recharge ponds.

If actual recharge requirements during construction are found to be less than 1I/s, it might be possible to discharge the abstracted water direct to ponds without treatment, subject to further assessment at the time. Alternatively, other potential sources of water for replenishing ponds include the River Clyde, Strathclyde Loch or groundwater from another nearby location could be considered. These source options will require discussion with SEPA and possibly further chemical assessment to confirm suitability.

6 Waste Classification of the Excavated Soils

The construction of the underpass at M74 Junction 5, Raith will generate an estimated 170,000m³ of excavated soils, which contain traces of heavy metals, PAH and TPH. To adequately manage this waste, it needs first to be classified.

The methodology for waste classification is described under the Hazardous Waste Assessment Framework for Contaminated Soils⁽⁶⁾. The methodology has been followed and the outcome is described as follows:

After assessment of threshold concentrations and relevant associated hazards, the excavated soils at Raith do not constitute a Hazardous Waste and therefore these materials can be re-used on site if suitable for use as defined by the conceptual site model.

A detailed explanation of the procedure followed to undertake the waste classification of the excavated soils has been included in Appendix 4. The characterisation of the excavated soils arising from works at M74 Junction 5, Raith is shown in table 6 in Appendix 4.

7 Conclusions and Recommendations

7.1 Impact to Site End Users

The completed underpass will effectively be a closed box within the ground. Thus there is no pollutant linkage between any residual source of contamination on site and end users.

7.2 Impact to Site Construction Workers

Construction and maintenance workers, may come into direct contact with contamination during excavation works. This risk can be mitigated by minimising exposure where possible and/ or the use of appropriate Personal Protection Equipment.

7.3 Impact of groundwater discharge into the River Clyde

The assessment of groundwater and surface water quality (River Clyde, ponds and ditches) has demonstrated that in both cases quality is similar and generally poor. It has been suggested (by Coal Authority consultants) that groundwater chemistry may be related to minor contact with coal measures strata but not with old coal workings.

Hydrogeological studies by OGI indicate that groundwater must be continuously abstracted at a rate of 100 l/s to 150 l/s during the construction phase to depress the water table to the level required. An assessment has demonstrated that, even at low flow conditions, the discharge of groundwater generated by dewatering, at a rate of 150l/s can be diluted within the River Clyde without a "significant pollution" effect (as defined by Part IIA of EA 1990). However, suspended solids will need to be removed from abstracted groundwater prior to discharge and this can be achieved through settlement tanks.

A Discharge Consent and Abstraction Licence will be required from SEPA, under the Water Environment (Controlled Activities) Regulations (CAR), 2006, prior to the commencement of dewatering and discharge to the River Clyde or any surface water. Consultation has yet to take place with SEPA, particularly with reference to the conclusions drawn for the marginally elevated TPH and Aluminium. Should SEPA disagree with the above assessment and request that the quality of groundwater discharge is improved prior to discharge then pre-treatment is an option. It is anticipated that this treatment will take the form of physical and chemical measures, such as sand filtration and granular activated carbon (GAC) filtration, to remove dissolved and/or free phase contamination.

7.4 Impact of recharge of ponds using abstracted groundwater

Should surface water ponds be affected by lowering of the water table, a source of uncontaminated water will be required to restore water levels. Abstracted groundwater from dewatering operations may be suitable for pond recharge following

chemical and physical treatment such as sand filtration and GAC filtration, or without treatment if only very low recharge rates are required. Alternative sources of water for replenishing ponds should also be investigated and these may include the River Clyde, Strathclyde Loch or groundwater from another nearby location. Again, dialogue with SEPA is necessary to determine which options will be acceptable.

7.5 Waste Classification of the Excavated Soils

Characterisation of the excavated soils has concluded that they do not constitute a hazardous waste in accordance with current waste management legislation and guidance; therefore arising soils can be re-used on site or disposed to a non-hazardous landfill.

8 References

- 1. Mouchel Fairhurst JV, M8 Baillieston to Newhouse and Associated Improvements, Desk Study Report - M74 Junct 5, Raith, 19th January 2004
- Raeburn Drilling and Geotechnical Ltd, 'M8 Baillieston to Newhouse and Associated Improvements Phase 1B (Raith) Ground Investigation' - Contract No. 17546, 18th March 2005.
- 3. Methodology for the Derivation of Remedial Targets for Soil and Groundwater to protect water Resources, the Environment Agency Publication R&D20 –Marsland & Carey (EA 1999).
- 4. Raeburn Drilling and Geotechnical Ltd, 'M8 Baillieston to Newhouse and Associated Improvements Phase 4 Ground Investigation Raith' Contract No. 18622-04, Final Draft May 2006.
- 5. Hydrological data UK. Hydrometric Register and Statistics 1996-2000 report. Centre for Ecology and Hydrology, Wallingford. British Geological Survey. 2003
- 6. Framework for the Classification of Contaminated Soils as hazardous Waste. Environment Agency, Version 1, July 2004.
- 7. Technical Guidance WM2 Hazardous waste. Interpretation of the definition and classification of hazardous waste. Environment Agency 2003.
- 8. Approved Supply List (7th Edition). Information approved for the classification and labelling of substances and preparations dangerous for supply. Chemicals (Hazard Information and Packaging for Supply) Regulations 2002.
- 9. Mouchel Fairhurst JV, M74 Junction 5, Raith, Geotechnical Interpretative Report of Construction of Underpass, Issue No. 2, November 2006.
- 10. OGI, M74 Junction 5, Raith, Groundwater Assessment for Construction of Underpass, Revision 14, March 2007.
- 11. White Young and Green, Raith Interchange (M74, Junction 5), Interpretation of Water Samples. August 2006.

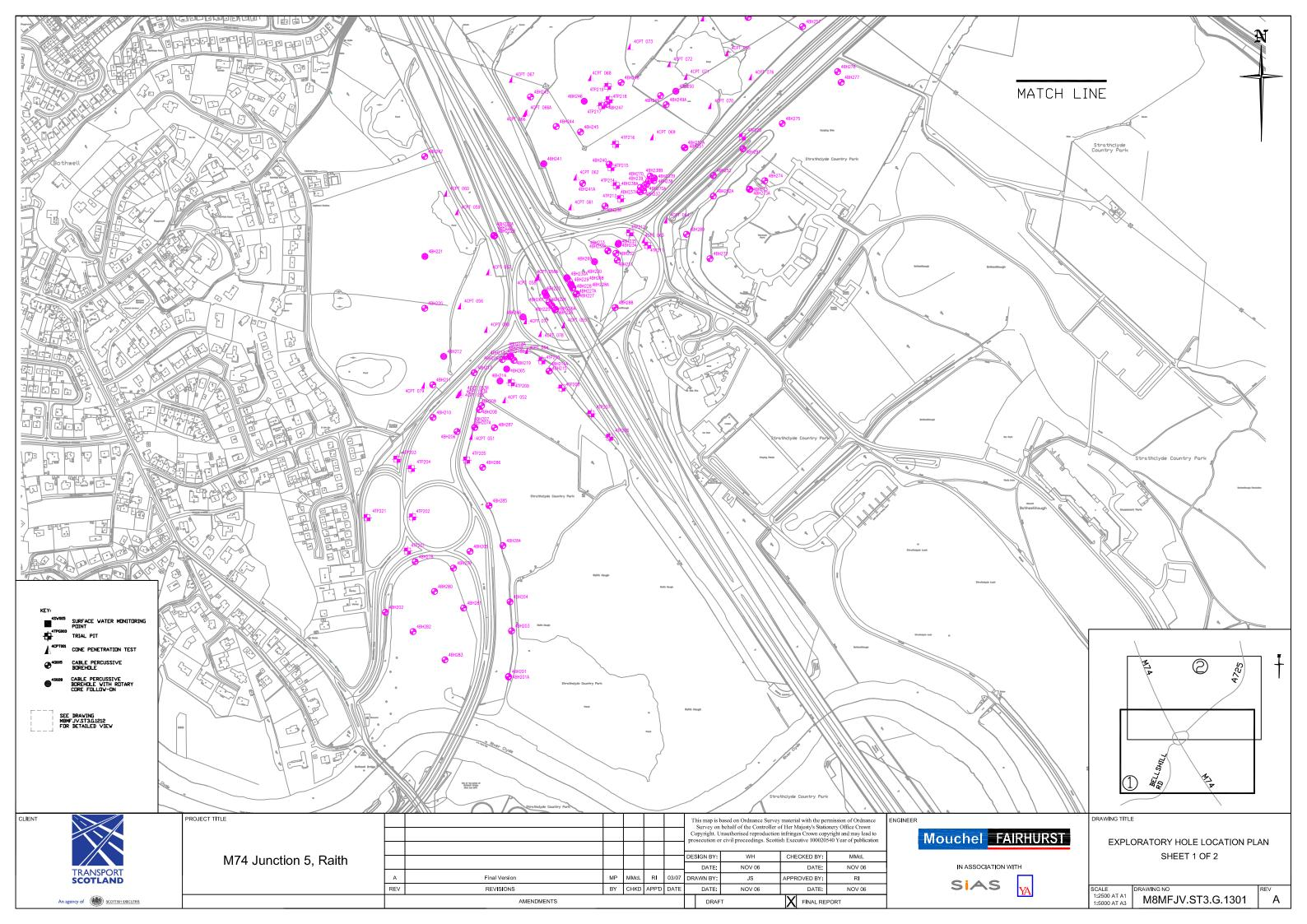
Appendix 1 – Drawings

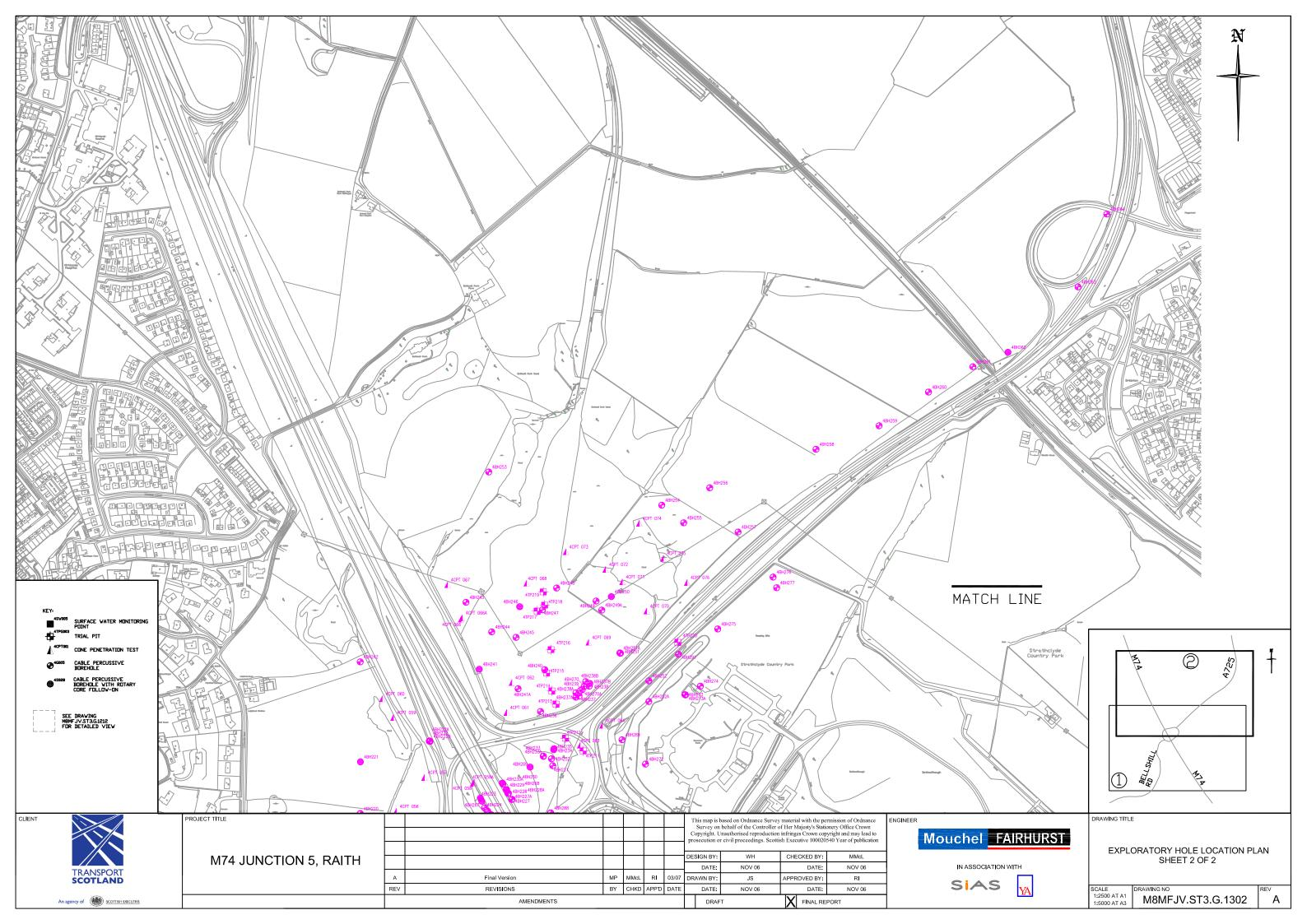
M8MFJV.ST3.G.1301 -1302

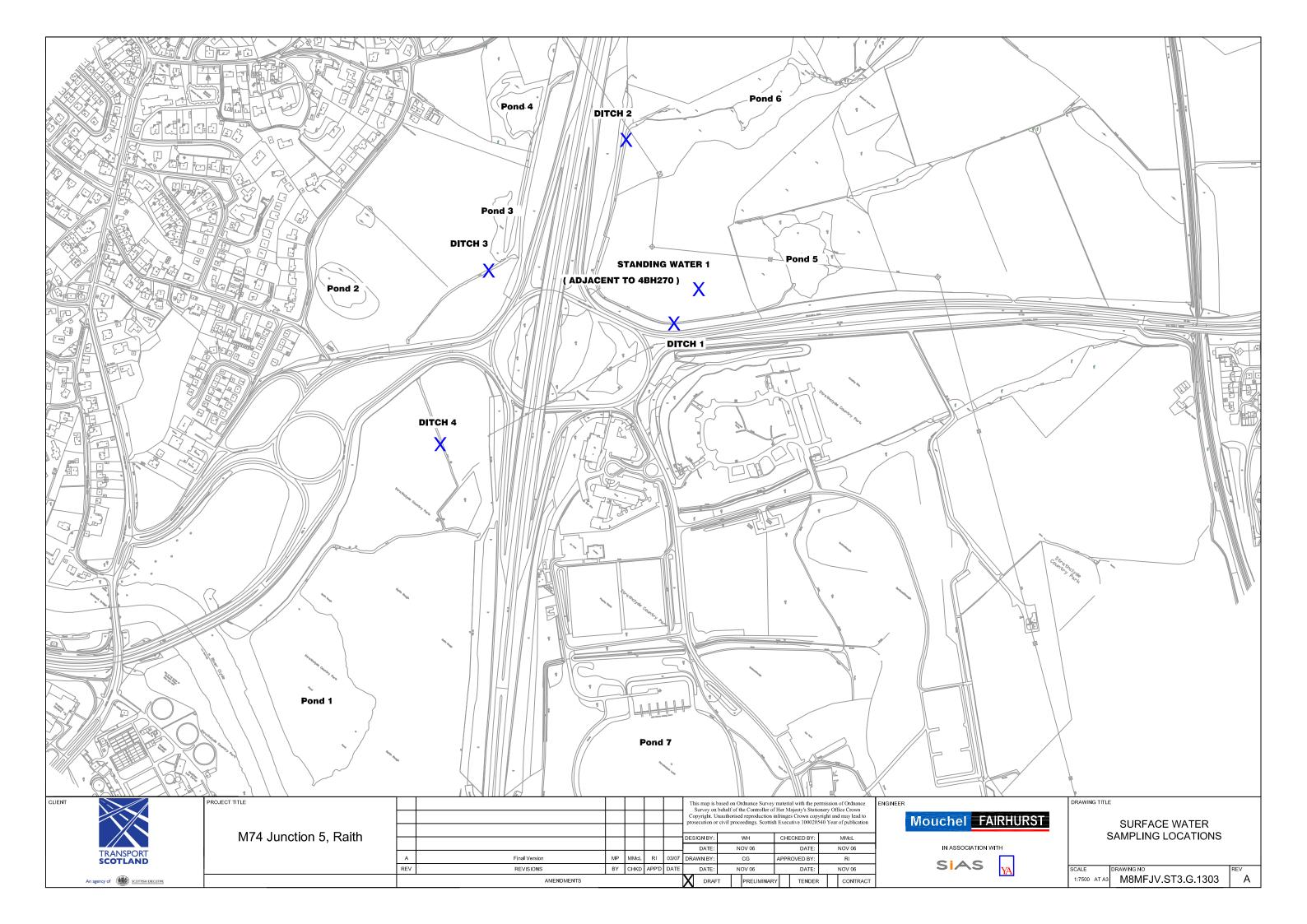
Exploratory Borehole locations

M8MFJV.ST3.G.1303

Surface water sampling locations







Appendix 2 – Principles of Environmental Risk Assessment

Principles of Environmental Risk Assessment

The Environmental Protection Act 1990, Part II A Contaminated Land (Section 57 of the Environment Act 1995) and the Contaminated Land (Scotland) Regulations 2005 provide a basis on which to determine the risks and liabilities presented by a contaminated site. Contaminated Land is defined within Annex 3, Chapter A Part 1-Scope of Chapter and in all those Sections mentioned as:

"Any land which appears to the local authority in whose area it is situated to be in such a condition, by reason of substances in, on or under the land that-

- (a) Significant harm is being caused or there is significant possibility of such harm being caused; or
- (b) Significant pollution of the water environment is being caused or there is a significant possibility of such pollution being caused."

Section 57 of the Environment Act 1995 requires that any site identified as being "contaminated" by the Local Authority will be registered by them and remediation will be required to render the site fit for use.

The presence of contamination is not the sole factor for deciding whether a site is contaminated. Relevant parties should identify site-specific risks and provide objective, cost-effective methods to manage the contamination in a manner which satisfies the proposed end-use.

A risk-based approach, which takes both technical and non-technical aspects into consideration when making decisions on contamination resulting from past, present or future human activities, is advocated. The assessment of environmental risks generally relies on the identification of three principal elements forming a 'pollutant linkage':

- **SOURCE:** the contaminant
- **PATHWAY:** the route through which the contaminant can migrate, and
- **RECEPTOR:** any human, animal, plant, water environment or property that may be adversely affected (harmed) by the contaminant

In the absence of any one of these elements, on any given site, there is no risk. Where all three elements are present, risk assessment is required to determine the significance of the harm or pollution that is being or may be caused. As outlined above, the terms of the Contaminated Land regime specify that remediation need only be implemented where a site is causing, or there is a significant possibility that it will cause, significant harm, or that significant pollution of the water environment is being, or there is a significant possibility of such pollution being caused.

Development of contaminated land is usually addressed through the application of planning and development legislation and guidance (i.e. Planning Guidance Note PPG23 in England and Advice Note 33 in Scotland). The suitable for use approach is seen as the most appropriate basis to deal with contaminated land, taking account of environmental, social and economic objectives. The assessment is made in the context of the proposed land use (e.g. residential, commercial, industrial and public open-space).

Appendix 3 – Dilution Factors (DF) and Remedial Target Concentrations (RTC)

Tier 2 Dilution Factors and Remedial Target Concentrations Calculations

a) Dilution factors (DF)

The calculation of dilution factors is based on the methodology described under section 5 within the R&D 20 EA publication "Methodology for the derivation of remedial targets for soil and groundwater to protect Water Resources", which details the calculation of dilution factors on a receiving stream by using the following equations:

$$DF = \frac{(Q_c + Q_u)C_c}{Q_cC_c + Q_uC_u}$$

$$DF = \frac{C_T(Q_c + Q_u) - Q_u - C_u}{Q_c C_T}$$

Where

 Q_c = groundwater flow that will be discharged into receiving stream (m³/d)

 Q_u = surface water low flow upstream discharge point (m³/d)

 C_c = concentration of pollutant in contaminated groundwater (mg/l)

 C_u = background concentration of contaminant in the River Clyde (receiving stream) (mg/l)

 C_T = Target concentration of contaminant in the River Clyde (receiving stream) (mg/l)

In calculating dilution factors for contaminants in the river, no allowance for attenuation, bioremediation or retardation processes has been considered.

The groundwater flow that will be discharged into the River Clyde (Q_c) has been estimated to vary between 100 to 150 l/s. After unit conversion the range of flow rates varies between 8640 and 12,960 m³/d.

The surface water low flow (Q_u) was obtained from the report *Hydrological data UK*. *Hydrometric Register and Statistics published by the Centre for Ecology and Hydrology in Wallingford, 2003*⁽⁵⁾. The information appears under the gauging Station Register which shows that the 95 Percentile flow for the river Clyde is 7.74 m³/s (668736m³/d).

The concentration of pollutant in contaminated groundwater (C_c) was obtained from the chemical results. The maximum value recorded in groundwater samples was used for each contaminant.

The background concentration of contaminant in receiving stream (C_u), which in this case is the River Clyde, was obtained from the chemical analysis of surface water samples.

b) Development of remedial target concentrations

The remedial target concentrations developed were obtained by multiplying the receptor target concentration by the calculated dilution factors for each contaminant.

$$RTC = DF \times TC$$

where

RTC = Remedial Target Concentration (mg/l)

DF = dilution factor

TC = Target Concentration (mg/l)

The approach used to develop the remedial target concentration (RTC) for all contaminants was based on the use of the relevant assessment criteria (i.e. EQS, DWS, etc) for each contaminant as the target concentration (TC). However, in cases where the background concentration recorded in the river Clyde was above the target concentration, then the background concentration was used as the target concentration. This was the particular case for cyanide free and aluminium.

Cyanide free concentration in both, groundwater and the River Clyde samples was recorded as <0.05mg/l (no lower limit of detection was feasible to achieve), value which is below the Drinking Water Standard of 0.05 mg/l, however it is not possible to confirm if these concentrations are below the EQS value of 0.001mg/l. Therefore, for the purpose of remedial target concentration calculations, the target concentration used was the limit of detection of 0.05 mg/l.

Since aluminium concentration in the River Clyde is recorded above the EQS value, the target concentration used to calculate the aluminium remedial target concentration was the background concentration of the contaminant in the River Clyde.

Table 5a. Dilution Factor and Remedial Target Concentration Calculations to discharge abstracted groundwater (max. conc.) into the River Clyde

m3/s

Qu

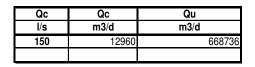
95 percentile low flow in the River Clyde

668736 m3/d

Dilution Factor

$$DF_{1} = \frac{\left(Q_{c} + Q_{u}\right)C_{c}}{Q_{c}C_{c} + Q_{u}C_{u}} \qquad DF_{2} = \frac{CT\left(Q_{c} + Q_{u}\right) - Q_{u}C_{u}}{Q_{c}C_{T}}$$

7.74



Determinand	Units	Cc	Cu	Assessment Criteria (CT)	Source	DF1	DF2	LTC1	LTC2	Final conc. In river
Aluminium	mg/l	0.14	0.11	0.11	g	1.27	1.000	0.139	0.110	0.111
Arsenic	mg/l	0.005	0.005	0.05	а	1.00	47.440	0.050	0.237	0.005
Barium	mg/L	1.12	0.09	7.1	d	10	51.946	72.567	4.675	0.110
Boron	mg/l	0.3	0.05	2	а	5	51.310	10.958	2.566	0.055
Cadmium	mg/l	0.005	0.005	0.005	а	1.00	1.000	0.005	0.005	0.005
Calcium	mg/l	205	34	250	b	6	45.582	1375.804	1549.802	37.251
Chromium	mg/l	0.031	0.002	0.01	а	12	42.280	0.122	0.085	0.003
ChromiumIV	mg/l	0.03	0.03	0.26	d	1.00	46.646	0.260	1.399	0.030
Copper	mg/l	0.011	0.002	0.01	а	5.07	42.280	0.051	0.085	0.002
Iron	mg/l	1.36	0.11	1	а	10	46.924	10.167	5.162	0.134
Lead	mg/l	0.017	0.002	0.01	а	7.44	42.280	0.074	0.085	0.002
Magnesium	mg/l	95	10	50	b	8	42.280	408.920	422.800	11.616
Manganese	mg/l	0.14	0.01	0.03	а	11	35.400	0.337	0.354	0.012
Mercury	mg/l	0.001	0.001	0.001	а	1.00	1.000	0.001	0.001	0.001
Potassium	mg/l	7	3.06	12	b	2	39.442	26.795	120.693	3.135
Nickel	mg/l	0.01	0.02	0.10	а	0.50	42.280	0.050	0.846	0.020
Sodium	mg/l	89	19	170	а	4	46.833	744.191	889.826	20.331
Selenium	mg/l	0.005	0.005	0.05	f	1.00	47.440	0.050	0.237	0.005
Zinc	mg/l	0.05	0.04	0.05	а	1.24	11.320	0.062	0.453	0.040
	<u> </u>									
GRO	mg/l	0.01	0.01	0.047	f	1	41.621	0.047	0.416	0.010
DRO	mg/l	0.03	0.01	0.047	f	2.89	41.621	0.136	0.416	0.010
Methyl-tert-Butyl Ether	mg/l	0.01	0.01	0.1	е	1	47.440	0.100	0.474	0.010
PCB (total)	mg/l	0.000005	0.000005	0.03	а	1.00	52.591	0.030	0.0003	0.000005
- ()	<u>J</u>									
Nitrate	mg/L	4.6	10.3	50	b	0.45	41.970	22.568	432.295	10.192
Ammonia as NH4	mg/l	0.48	0.05	0.5	b	8.25	47.440	4.125	2.372	0.058
Chloride	mg/l	330	25.5	250	a	11	47.337	2636.712	1207.088	31.289
Cyanide(total)	mg/l	0.05	0.05	0.05		1	1.000	0.050	0.050	0.050
Cyanide(free)	mg/l	0.05	0.05	0.05	а	1.00	1.000	0.050	0.050	0.050
pH	pH units	8.3	7.4	7.5	a	1.119	1.688	8.393	12.491	7.417
pH		7	7.4	7.5	a	0.947	1.688	7.102	12.491	7.392
Sulphate (total)	mg/l	405	39	400	a	9		3524.944	1855.191	45.958
Bicarbonate	mg/l	409	173	173	q	2		398.661	173.000	177.487
Electrical Conductivity	mg/l	1839	335	2500	b	5		12644.627	15304.676	363.593
					-					
BOD	mg/l	1	1	3	С	1.00	35.400	3.000	35.400	1.000
COD	mg/l	1	7	7	c	0.15		1.017	7.000	6.886
	g,.				<u> </u>	0.10				0.000
Acenaphthene	mg/l	0.00005	0.00001	n/a	n/a	4.65		n/a		0.00001
Acenaphthylene	mg/l	0.00005	0.00001	n/a	n/a	4.65		n/a		0.00001
Anthracene	mg/l	0.00005	0.00001	0.00002	a	4.65	26.800	0.0001	0.0003	0.00001
Benzo (a) anthracene	mg/l	0.00005	0.00001	0.001	d	4.65	52.084	0.005	0.001	0.00001
Benzo (a) pyrene	mg/l	0.00009	0.00001	0.00003	a	7.81	35.400	0.000	0.000	0.00001
Benzo (b/k) fluoranthene	mg/l	0.00009	0.00001	0.00036	d	7.81	51.167	0.003	0.000	0.00001
Benzo (ghi) pervlene	mg/l	0.00011	0.00001	0.00018	d	9.24	49.733	0.002	0.000	0.00001
Chrysene	mg/l	0.00005	0.00001	0.0018	d	9.24 4.65		0.002	0.000	0.00001
Dibenzo (ah) anthracene	mg/l	0.00003	0.00001	n/a	n/a	7.06		n/a	0.001	0.00001
Fluoranthene	mg/l	0.00008	0.00001	0.00002	a	4.65		0.0001	0.0003	0.00001
Fluorene	mg/l	0.00005	0.00001	0.00002 n/a	n/a	4.65		n/a	0.0003	0.00001
Indeno (123-cd) pyrene	<u> </u>	0.00005	0.00001	0.000036	d d	9.24		0.0003	0.0004	0.00001
· · · / /	mg/l	0.00011	0.00001	0.000036	-	9.24		0.0003	0.0004	0.00001
Naphthalene Rhonanthrona	mg/l	0.00007	0.00001	0.01	a d	4.65		0.063	0.001	0.00001
Phenanthrene Pyropo	mg/l		0.00001			4.65			0.001	
Pyrene PAH sum of 4	mg/l	0.00005	0.00001	n/a	n/a	4.65		n/a	0.001	0.00001 0.00004
FAR SUIL OF 4	mg/l	0.00031	0.00003	0.0001	b	8.78	37.120	0.001	0.001	0.00004
Crosolo	m ~ /l	0.0005		10	ہ ا	50	E0 000	E00 000	0.000	0.00004
Cresols	mg/l	0.0005		10	d	53		526.000	0.000	0.00001
Xylenols Dhanal	mg/l	0.0094	0.0005	1.1	d	53		57.860	0.000	0.00018
Phenol	mg/l	0.0022	0.0005	0.03	а	4.13	51.740	0.124	0.026	0.001
Tetel TDU	ют т. <i>П</i>	0.07	0.01	0.01	L.	0.00	0.100	0.000	0.055	0.010
Total TPH	mg/l	0.07	0.01	0.01	b	6.89	6.160	0.069	0.055	0.010

Calculation is based on 150l/s discharge of abstracted groundwater Cc = maximum contaminant concentration in abstracted groundwater (mg/l) Cu = contaminant concentration in River Clyde (background concentration) (mg/l) CT = assessment criteria Concentration (mg/l) Qc = Groundwater Discharge Flow rate (m3/d) Qu = River Clyde Low Flow (Q95th) (m3/d) DF1 = Dilution Factor using Formula 1 DF2 = Dilution Factor using Formula 2 LTC1 = Remedial target concentration (mg/l) based on DF1 LTC2 = Remedial target concentration (mg/l) based on DF2

Source a = Freshwater EQS b = Water Supply (Water Quality) Regulations c = Freshwater Fisheries d = SRCeco RIVM report 711701 023 e = Dutch Intervention Value f = Maryland Cleanup Stds. g = river background concentration

Table 5b. Dilution Factor and Remedial Target Concentration Calculations to discharge abstracted groundwater (average conc.) into the River Clyde

Qu

95 percentile low flow in the River Clyde

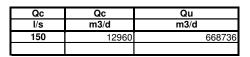
7.74

668736 m3/d

Dilution Factor

$$DF_2 = \frac{C_T(Q_c + Q_u) - Q_u C_u}{Q_c C_T}$$

m3/s



 $DF_{1} = \frac{\left(Q_{c}+Q_{u}\right)C_{c}}{Q_{c}C_{c}+Q_{u}C_{u}}$

Determinand	Units	Cc	Cu	Assessment Criteria (C⊤)	Source	DF1	DF2	LTC1	LTC2	Final conc. In river
Aluminium	mg/l	0.058	0.11	0.11	g	0.54	1.000	0.0589	0.1100	0.1090
Arsenic	mg/l	0.005	0.005	0.05	а	1.00	47.440	0.0500	0.2372	0.0050
Barium	mg/L	0.000	0.09	7.1	d	0	51.946	0.0000	4.6751	0.0883
Boron	mg/l	0.176	0.05	2	а	3	51.310	6.7181	2.5655	0.0524
Cadmium	mg/l	0.005	0.005	0.005	а	1.00	1.000	0.0050	0.0050	0.0050
Calcium	mg/l	155.000	34	250	b	4	45.582	1067.4819	1549.8016	36.3004
Chromium	mg/l	0.014	0.002	0.01	а	6	42.280	0.0622	0.0846	0.0022
ChromiumIV	mg/l	0.027	0.03	0.26	d	0.89	46.646	0.2316	1.3994	0.0299
Copper	mg/l	0.013	0.002	0.01	а	5.75	42.280	0.0575	0.0846	0.0022
Iron	mg/l	0.513	0.11	1	а	4	46.924	4.3626	5.1616	0.1177
Lead	mg/l	0.014	0.002	0.01	а	6.22	42.280	0.0622	0.0846	0.0022
Magnesium	mg/l	63.125	10	50	b	6	42.280	286.6717	422.8000	11.0100
Manganese	mg/l	0.113	0.01	0.03	а	9	35.400	0.2842	0.3540	0.0120
Mercury	mg/l	0.001	0.001	0.001	а	1.00	1.000	0.0010	0.0010	0.0010
Potassium	mg/l	5.125	3.06	12	b	2	39.442	19.8435	120.6925	3.0993
Nickel	mg/l	0.010	0.02	0.10	а	0.50	42.280	0.0505	0.8456	0.0198
Sodium	mg/l	50.250	19	170	а	3	46.833	435.9729	889.8259	19.5941
Selenium	mg/l	0.005	0.005	0.05	f	1.00	47.440	0.0500	0.2372	0.0050
Zinc	mg/l	0.023	0.04	0.05	а	0.57	11.320	0.0286	0.4528	0.0397
000	ma c: //	0.010	0.01	0.047	ſ		41.007	0.0755	0.4400	0.0404
GRO	mg/l	0.016	0.01	0.047	f	2	41.621	0.0755	0.4162	0.0101
DRO	mg/l	0.010	0.01	0.047	Ť	1.00	41.621	0.0470	0.4162	0.0100
Methyl-tert-Butyl Ether	mg/l	0.010	0.01	0.1	e	1	47.440	0.1000	0.4744	0.0100
PCB (total)	mg/l	0.000005	0.000005	0.03	а	1.00	52.591	0.0300	0.0003	0.000005
Nitrate	mg/L	0.750	10.3	50	b	0.07	41.970	3.7061	432.2951	10.1184
Ammonia as NH4	mg/L	0.293	0.05	0.5	b	5.37	47.440	2.6849	2.3720	0.0546
Chloride	mg/l	121.750	25.5	250	a	3.37	47.337	1113.7091	1207.0884	27.3298
Cyanide(total)	mg/l	0.050	0.05	0.05	u		1.000	0.0500	0.0500	0.0500
Cyanide(free)	mg/l	0.050	0.05	0.05	а	1.00	1.000	0.0500	0.0500	0.0500
pH	pH units	7.291	7.4	7.5	a	0.986	1.688	7.3915	12.4912	7.3979
рН рН	pri dinto	7.000	7.4	7.5	a	0.947	1.688	7.1019	12.4912	7.3924
Sulphate (total)	mg/l	247.364	39	400	a	6	47.569	2303.1307	1855.1910	42.9613
Bicarbonate	mg/l	476.667	173	173	g	3	1.000	461.2736	173.0000	178.7731
Electrical Conductivity	mg/l	1407.400	335	2500	b	4	45.686	9900.4515	15304.6760	355.3878
BOD	mg/l	1	1	3	с	1.00	35.400	3.0000	35.4000	1.0000
COD	mg/l	1	7	7	С	0.15	1.000	1.0166	7.0000	6.8859
Acenaphthene	mg/l	0.00002	0.00001	n/a	n/a	1.49		n/a		0.000010
Acenaphthylene	mg/l	0.00002	0.00001	n/a	n/a	1.49		n/a		0.000010
Anthracene	mg/l	0.00002	0.00001	0.00002	а	1.49	26.800	0.0000	0.0003	0.000010
Benzo (a) anthracene	mg/l	0.00002	0.00001	0.001	d	1.61	52.084	0.0016	0.0005	0.000010
Benzo (a) pyrene	mg/l	0.00004	0.00001	0.00003	а	4.00	35.400	0.0001	0.0004	0.000011
Benzo (b/k) fluoranthene	mg/l	0.00004	0.00001	0.00036	d	3.89	51.167	0.0014	0.0005	0.000011
Benzo (ghi) perylene	mg/l	0.00005	0.00001	0.00018	d	4.96	49.733	0.0009	0.0005	0.000011
Chrysene	mg/l	0.00002	0.00001	0.0012	d	1.61	52.170	0.0019	0.0005	0.000010
Dibenzo (ah) anthracene	mg/l	0.00004	0.00001	n/a	n/a	3.89		n/a		0.000011
Fluoranthene	mg/l	0.00002	0.00001	0.00002	а	1.96	26.800	0.0000	0.0003	0.000010
Fluorene	mg/l	0.00002	0.00001	n/a	n/a	1.49		n/a		0.000010
Indeno (123-cd) pyrene	mg/l	0.00005	0.00001	0.000036	d	4.96	38.267	0.0002	0.0004	0.000011
Naphthalene	mg/l	0.00005	0.00001	0.01	а	4.33	52.548	0.0433	0.0005	0.000011
Phenanthrene	mg/l	0.00002	0.00001	0.03	d	2.31	52.583	0.0694	0.0005	0.000010
Pyrene	mg/l	0.00002	0.00001	n/a	n/a	1.73		n/a		0.000010
PAH sum of 4	mg/l	0.00015	0.00003	0.0001	b	4.61	37.120	0.0005	0.0011	0.000032
Cresols	mg/l	0.0005		10	d	53	52.600	526.0000	0.0000	0.000010
Xylenols	mg/l	0.0005		1.1	d	53	52.600	57.8600	0.0000	0.000010
Phenol	mg/l	0.0004	0.0005	0.03	а	0.79	51.740	0.0236	0.0259	0.000498
		0.01	0.01	0.01	<u> </u>		0.100	0.044-	0.055 (0.000500
Total TPH	mg/l	0.04	0.01	0.01	b	4.17	6.160	0.0417	0.0554	0.009589

Calculation is based on 150l/s discharge of abstracted groundwater

 $\begin{array}{l} Cc = average \ contaminant \ concentration \ in \ abstracted \ groundwater \ (mg/l) \\ Cu = \ contaminant \ concentration \ in \ River \ Clyde \ (background \ concentration) \ (mg/l) \\ C_{T} = \ assessment \ criteria \ Concentration \ (mg/l) \end{array}$

Qc = Groundwater Discharge Flow rate (m3/d)Qu = River Clyde Low Flow (Q95th) (m3/d)

DF1 = Dilution Factor using Formula 1

DF2 = Dilution Factor using Formula 2

LTC1 = Remedial target concentration (mg/l) based on DF1

LTC2 = Remedial target concentration (mg/l) based on DF2

Source a = Freshwater EQS

b = Water Supply (Water Quality) Regulations

c = Freshwater Fisheries

d = SRCeco RIVM report 711701 023

e = Dutch Intervention Value f = Maryland Cleanup Stds. g = river background concentration

Table 5c. Dilution Factor and Remedial Target Concentration Calculations to discharge abstracted groundwater (max. conc.) into Pond 1 (SSSI)

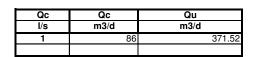
Qu calculation

Burn Low Flow (Q95th)

Dilution Factor

 $DF_{1} = \frac{\left(Q c + Q u\right)C c}{Q c C c + Q u C u} \qquad DF_{2} = \frac{CT(Qc + Qu) - QuCu}{QcCT}$

0.0043



l/s

4.3

Arbenic mpl 1000 0.005 0.05 4 100 4.870 0.080 0.028 0.058 Barlum mpl 1.12 0.09 1.12 0.09 0.271 0 4 6.262 0.278 0.077 0.059 0.010 0	Determinand	Units	Cc	Cu	Assessment Criteria (CT)	Source	DF1	DF2	LTC1	LTC2	Final conc. In Pond 1
Barlum mp1 1.12 0.08 7.1 d 4.282 2878 0.480 0.274 <td>Aluminium</td> <td>mg/l</td> <td>0.14</td> <td>0.08</td> <td>0.08</td> <td>g</td> <td>1.53</td> <td>1.000</td> <td>0.123</td> <td>0.080</td> <td>0.091</td>	Aluminium	mg/l	0.14	0.08	0.08	g	1.53	1.000	0.123	0.080	0.091
Bartum np2 1.12 0.08 7.1 d 4 528 28.78 0.428 0.428 0.428 Calmin npq1 0.05 0.05 1 1.06 0.07 0.031 0.032 0.055 1 1.08 0.01 0.032 0.05 0.05 0.05 0.01 0.031 0.0333333 0.05 0.01 0.033 0.05 0.01 0.0333333 0.05 0.01 0.002 0.005	Arsenic	°		0.005	0.05	a		4.870	0.050	0.024	0.005
binon mg1 0.3 0.20 2 a 1 4.870 2.741 0.574 0.251 Calcum mg1 0.000 0.005 0.005 a 1.6 0.005 0.005 Calcum mg1 0.001 0.005 0.005 a 1.2 0.233 0.626 0.005 0.005 0.000 0.000 0.000 0.000 0.000 0.000 0.000 0.000 0.000 0.000 0.000 0.000 0.000 0.000 0.000 0.000 0.000 0.000 0.000 0.001		0					4				
Calenum mg1 0.605 0.605 0.605 0.005 0.005 0.005 Chainin mg1 0.015 0.00333333 0.027 0.011 0.00333333 0.028 0.11 0.011 0.00333333 0.028 0.11 0.011 0.00333333 0.028 0.11 0.011 0.00333333 0.028 0.11 0.011 0.0035 0.011 0.0035 0.011 0.0033 0.011 0.011 0.0035 0.011 0.011 0.011 0.011 0.0035 0.011 0.011 0.011 0.0035 0.011 <td< td=""><td></td><td>0</td><td></td><td></td><td></td><td>а</td><td>1</td><td></td><td></td><td></td><td></td></td<>		0				а	1				
Galdum mg1 205 120 250 b 12 3.76 398.230 136.039 Chornium/ mg1 0.031 0.0233333 0.058 a 4 5.50 0.117 0.000 0.060 Chornium/ mg1 0.031 0.02333333 0.08 d 6.32 1.378 0.000 0.050 Chornium/ mg1 0.17 0.020333333 0.08 d 6.32 1.226 0.068 0.011 0.005 Magestur mg1 0.11 0.02333333 0.0333333 0 1 0.82 1.226 0.068 0.019 0.035 0.025 Magestur mg1 0.11 0.02333333 0.0333333 0 1 0.82 1.286 0.046 0.025 0.055 0.055 0.057 0.057 0.057 0.057 0.057 0.057 0.057 0.057 0.057 0.057 0.058 0.287 0.186 0.287 0.184 0.017 0.48 <td></td> <td>0</td> <td>0.005</td> <td></td> <td>0.005</td> <td>a</td> <td>1.00</td> <td></td> <td>0.005</td> <td></td> <td></td>		0	0.005		0.005	a	1.00		0.005		
Other minut mg1 0.03 0.05 a 4 6.11 0.111 0.017 0.089 Open minut mg1 0.011 0.00000000000000000000000000000000000		ě –		120		b	2	3.236	376.734	388.320	
Othersmann mp1 0.08		0		0.003333333		а	4				
Copper mg1 0.011 0.00233333 0.028 a 2.77 4.442 0.078 0.012 0.045 Laid mg1 0.017 0.002330333 1 a 3.7 4.72 0.053 0.013 0.055 Laid mg1 0.014 3.8 3.0 0.0330333 b 2 2.20 10.015 0.013 0.055 0.013 0.055 0.013 0.055 0.013 0.055 0.011 0.055 0.011 0.055 0.011 0.055 0.055 0.055 0.055 0.055 0.055 0.055 0.056 0.052 0.056 0.056 0.056 0.056 0.056 0.056 0.056 0.056 0.056 0.056 0.056 0.056 0.056 0.056 0.057 0.016 0.027 0.016 0.027 0.056 0.026 0.056 0.026 0.056 0.026 0.056 0.026 0.056 0.056 0.056 0.056 0.056 0.056 0.05	ChromiumIV	mg/l			0.26	d	5.30	5.300	1.378	0.000	
incn mg1 1.38 0.07333333 1 a 4 4.86 4.322 0.366 0.036 Magnelum mg1 6.017 0.08266667 0.02 a 3.17 4.272 0.053 0.010 0.005 Macay mg1 0.011 0.0011 0.0011 0.0011 0.001 0.012 0.002 0.002 0.002 0.007 1 1.00 0.016 0.011 0.017 1 1.00 0.016 0.010 0.011 0.017 1 1.01 0.012 0.010 0.010 0.011 0.017	Copper	0		0.002333333	0.028	а	2.77	4.942		0.012	
Magnesum mg1 95 33 50 b 2 2.280 102.546 80.150 44.523 Margaree mg1 0.041 0.0333333 0.0333333 0.030 0.001 0.004 0.005 0.004 0.005 0.004 0.005 0.044 0.017 0.01 0.044 0.010 0.041 0.044 0.010 0.041 0.044 0.010 0.041 0.044 0.016 0.014 </td <td></td> <td>mg/l</td> <td>1.36</td> <td>0.073333333</td> <td>1</td> <td>а</td> <td>4</td> <td>4.985</td> <td>4.302</td> <td>0.366</td> <td>0.316</td>		mg/l	1.36	0.073333333	1	а	4	4.985	4.302	0.366	0.316
Manganese mgil 0.44 0.30333333 g 1 1.000 0.016 0.303 0.273 Persesum mgil 0.01 0.011 0.011 0.001 0.011 0.01	Lead	mg/l	0.017	0.002666667	0.02	а	3.17	4.727	0.063	0.013	0.005
Manganese mgil 0.44 0.30333333 g 1 1.000 0.016 0.303 0.273 Persesum mgil 0.01 0.011 0.011 0.001 0.011 0.01	Magnesium	mg/l	95	35	50	b	2	2.290	102.546	80.150	46.321
Mercury mpl 0.01 0.001 0.001 0.001 0.001 0.001 0.001 Nexel mpl 0.01 0.01 0.20 a 1.00 5.085 0.207 5.056 0.051 0.011 Selenin mpl 0.05 0.01 0.20 a 1.00 5.685 0.200 0.051 0.011 Selenin mpl 0.005 0.044 0.022 a 1.18 0.824 0.021 0.013 Selenin mpl 0.01 0.011 0.047 1 1 4.3824 0.042 0.044 0.014 OPO mpl 0.01 0.047 1 2.18 4.385 0.042 0.044 0.014 Methystenburg mpl 0.010 0.047 1 2.18 4.58 0.0200 0.0000 0.0000 0.0000 0.0000 0.0000 0.0000 0.0000 0.0000 0.0000 0.0000 0.0000 0.0000 0.0000 0.000	Manganese	0		0.303333333	0.303333333	g	1	1.000		0.303	
Pelassum mgl 7 6.17 12 b 1 3.08 13.277 19.060 5.327 Sedum mgl 0.01 0.01 0.20 a 1.00 5.858 0.051 0.015 0.051 0.051 0.051 0.051 0.051 0.051 0.052 0.051 0.052 0.052 0.044 0.022 a 1.010 0.044 0.024 0.005 Semun mgl 0.05 0.01 0.047 1 1.13 4.885 0.047 0.044 0.010 0.044 0.010 CRO mgl 0.03 0.01 0 5.530 0.0300 0.0000 0.0000 0.0000 0.0000 0.0000 0.0000 </td <td></td> <td>mg/l</td> <td>0.001</td> <td>0.001</td> <td>0.001</td> <td>a</td> <td>1.00</td> <td>1.000</td> <td>0.001</td> <td>0.001</td> <td>0.001</td>		mg/l	0.001	0.001	0.001	a	1.00	1.000	0.001	0.001	0.001
Niekel mp1 0.01 0.01 0.20 a 1.00 5.085 0.200 0.051 0.010 Sodum mg1 0.055 0.065 0.05 f 1.00 4.670 0.056 0.024 0.015 Senium mg1 0.055 0.065 0.044 0.125 a 1.19 3.824 0.149 0.015 0.044 GRO mg1 0.01 0.047 f 2.14 4.385 0.047 0.044 0.010 DRO mg1 0.01 0.047 f 2.14 4.385 0.047 0.044 0.010 DRO mg1 0.01 0.047 f 2.14 4.385 0.0400 0.046 0.044 0.010 0.046 0.044 0.010 0.046 0.046 0.044 0.010 0.026 0.030 0.030 0.0300 0.0300 0.0300 0.0300 0.0300 0.0300 0.0300 0.030 0.030 0.030 0.030		mg/l	7	6.17	12	b	1	3.089	13.277	19.060	6.327
Sodium mgl 88 90 170 a 1 3.024 186.464 271.18 88.81 Senium mgl 0.05 0.05 0.05 1 1.00 4.870 0.054 0.055 Zire mgl 0.61 0.01 0.047 1 1.19 3.924 0.149 0.017 0.042 GRO mgl 0.61 0.01 0.0477 1 2.18 4.385 0.047 0.044 0.014 Methylett-Bulyl Ether mgl 0.030 0.00005 0.00005 0.030 a 1.0 5.290 0.630 0.00000 0.000005 Nirste mgl 0.46 7.4 50 b 0.67 4.664 33.471 3.511 6.825 Choide mgl 0.46 0.47 50 b 0.67 0.65 0.050 0.050 0.050 0.050 0.050 0.050 0.050 0.050 0.050 0.050 0.050 0.0	Nickel		0.01	0.01	0.20	а	1.00	5.085			
Steinum mg0 0.05 0.05 0.05 1 1.00 4.870 0.050 0.044 0.050 Chr mg0 0.05 0.04 0.125 a 1.19 3.92 0.145 0.042 GRO mg1 0.03 0.01 0.047 f 1 4.885 0.102 0.044 0.010 DRO mg1 0.03 0.01 0.047 f 1 4.885 0.102 0.044 0.010 CRI (trat) mg1 0.033 0.01 0.0477 f 2.18 4.385 0.102 0.044 0.0102 CRI (trat) mg1 0.048 0.48 7.4 50 b 0.5 5.390 0.530 3.557 7.4 64 3.4511 6.872 Christer mg1 0.05 0.55 0.055 0.108 0.055 0.570 0.257 1.4 1.282 3.625 0.590 0.555 0.057 0.108 0.058	Sodium	0		90		а	1	3.024	168.464	272.118	89.811
GRO mg1 0.01 0.01 0.047 f 1 4.35 0.04 0.044 0.010 DRO mg1 0.03 0.01 0.047 f 2.18 4.355 0.102 0.044 0.014 DRO mg1 0.03 0.01 0.047 f 2.18 4.355 0.102 0.044 0.014 PCB Itotal) mg1 0.00005 0.00005 0.033 a 1.00 5.299 0.030 0.00003 0.0003 0.00003 0.0000 0.0003 0.00003	Selenium	mg/l	0.005	0.005	0.05	f	1.00	4.870	0.050		
GRO mg1 0.01 0.01 0.047 f 1 4.35 0.04 0.044 0.010 DRO mg1 0.03 0.01 0.047 f 2.18 4.355 0.102 0.044 0.014 DRO mg1 0.03 0.01 0.047 f 2.18 4.355 0.102 0.044 0.014 PCB Itotal) mg1 0.00005 0.00005 0.033 a 1.00 5.299 0.030 0.00003 0.0003 0.00003 0.0000 0.0003 0.00003		ě –				а					
DFO mg/l 0.03 0.01 0.047 1 2.18 4.385 0.102 0.044 0.014 PCB (total) mg/l 0.000005 0.03 a 1.00 5.299 0.030 0.000005 0.000005 Nitrate mg/L 4.6 7.4 50 b 0.67 4.664 33.471 34.511 6.872 Ammonia as NH mg/l 0.48 0.28333333 0.55 b 0.67 4.664 33.471 34.511 6.872 Ammonia as NH mg/l 0.33 97.2 250 a 2 3.628 584.590 352.657 141.125 Cynnide(tran) mg/l 0.05 0.05 0.05 1.000 8.188 7.500 7.65 a 1.048 1.000 8.188 7.500 7.55 a 1.048 1.000 8.188 7.500 7.406 Suphate (total) mg/l 409 362.333333 323.2333333 323.2333333 323.2335 37 38		<u>.</u>		-							
DFO mg/l 0.03 0.01 0.047 1 2.18 4.385 0.102 0.044 0.014 PCB (total) mg/l 0.000005 0.03 a 1.00 5.299 0.030 0.000005 0.000005 Nitrate mg/L 4.6 7.4 50 b 0.67 4.664 33.471 34.511 6.872 Ammonia as NH mg/l 0.48 0.28333333 0.55 b 0.67 4.664 33.471 34.511 6.872 Ammonia as NH mg/l 0.33 97.2 250 a 2 3.628 584.590 352.657 141.125 Cynnide(tran) mg/l 0.05 0.05 0.05 1.000 8.188 7.500 7.65 a 1.048 1.000 8.188 7.500 7.55 a 1.048 1.000 8.188 7.500 7.406 Suphate (total) mg/l 409 362.333333 323.2333333 323.2333333 323.2335 37 38	GRO	mg/l	0.01	0.01	0.047	f	1	4.385	0.047	0.044	0.010
Methylether PCB (tota) mg/l 0.01 mg/l 0.01 e 5.300 0.530 0.0000 0.002 PCB (tota) mg/l 0.000005 0.030 a 100 5.390 0.0000 0.000005 Wirate mg/l 0.48 7.4 50 b 1.58 3.035 0.789 0.799 0.304 Chindre mg/l 0.48 0.28333333 0.5 b 1.58 3.035 0.789 0.799 0.304 Cyanide(frei) mg/l 0.05 0.05 0.05 b 5 5.300 0.285 0.000 0.050		0				f	2.18				
PCB (total) mg/l 0.000005 0.000005 0.03 a 1.00 5.299 0.000 0.000005 Nitrate mg/L 4.6 7.4 50 b 0.67 4.664 33.471 34.511 68.72 Ammonia as NH4 mg/l 0.46 0.65333333 0.5 b 15.83 30.5 0.5 0.026 0.026 0.026 0.000	Methyl-tert-Butyl Ether	•			0.1	е	5		0.530	0.0000	
Initate mg/l 4.6 7.4 50 b 0.7 4.664 3.471 3.4511 6.872 Ammonia as NH4 mg/l 0.48 0.26333333 0.5 b 1.58 3.035 0.789 0.799 0.304 Cyanide(tota) mg/l 0.05 0.06 0.05 0.05 0.06 0.05 0.05 0.06 0.05 0.05 0.		mg/l	0.000005	0.000005	0.03	а	1.00			0.00003	0.000005
Anmonia as NH4 mg1 0.48 0.26333333 0.5 b 1.58 3.035 0.789 0.799 0.304 Cyanide(total) mg1 0.05 97.2 250 a 2 3.622 584.590 352.657 141.125 Cyanide(tree) mg1 0.05 0.05 0.05 0 0.065 0.065 0.050 0.985 0.000 0.059 0.055 0.94 1.000 9.138 7.500 7.406 Cyanide (total) mg1 405 196 400 a 2 3.163 0.682.09 0.283 3.371.18 Electrical Conductivity mg1 1.405 3.62.333333 362.333333 2 1 1.000 392.297 362.333 371.18 Electrical Conductivity mg1 1 20 20 g 0.600 0.189 COD mg1 1 20 20 g 0.066 1.000 1.00 1.00 1.00 0.00005	`, ´	0									
Armonia ax NH-4 mg/l 0.48 0.28333333 0.5 b 1.58 0.035 0.789 0.799 0.304 Cyande(trota) mg/l 0.05 0.05 b 5 5.300 0.285 0.000 0.059 Cyande(trota) mg/l 0.05 0.05 0.055 b 5 5.300 0.285 0.000 0.059 Cyande(trota) mg/l 0.055 0.055 a 1.005 1.000 8.198 7.500 7.816 Subplate (tota) mg/l 405 196 400 a 2 3.163 688.091 625.828 2.235.434 Bicarbonale mg/l 1.167 2.500 b 1 3.255.57 3.826.57 3.824.261 1289.792 BOD mg/l 1 20 20 g 0.66 1.000 1.41.25 2.81.33 3.853.57 3.842.851 1289.792 BOD mg/l 1 20 20 g 0.66	Nitrate	mg/L	4.6	7.4	50	b	0.67	4.664	33.471	34.511	6.872
Cyande(tree) mg/l 0.05 0.05 g 5.300 0.285 0.000 0.099 pH pH units 8.3 7.5 7.5 7.5 a 1.000 0.050 0.7416 Sulphate (total) mg/l 4405 362.333333 362.3333333 g 2333333 g 2333333 g 233.5307 3842.651 1233.782 233.333 371.138 23.283 353.5307 3842.651 1233.782 233.333 371.138 23.293 355.300 15.900 0.000 0.189 32.391 362.333.333 362.333.333 362 3301 32.391 32.391 <td>Ammonia as NH4</td> <td>mg/l</td> <td>0.48</td> <td>0.263333333</td> <td>0.5</td> <td>b</td> <td>1.58</td> <td>3.035</td> <td>0.789</td> <td>0.799</td> <td>0.304</td>	Ammonia as NH4	mg/l	0.48	0.263333333	0.5	b	1.58	3.035	0.789	0.799	0.304
Cyandeficolal) mg/l 0.05 0.05 0.05 0.065 0.065 0.005 0.055 0.005 0.7466 Subhate (total) mg/l 4409 38233333 3862333333 362333333 g 1.000 3823 3563507 3842.661 1233.782 BCD mg/l 1 2 2 2 2 36 3563507 3842.661 1233.782 BCD mg/l 1 1 2 2 2 0 0.000 0.100 0.000 0.0000 0.0	Chloride	mg/l	330	97.2	250	а	2	3.628	584.590	352.657	141.125
$\begin{array}{c c c c c c c c c c c c c c c c c c c $	Cvanide(total)	0	0.05		0.05	b	5	5.300	0.265	0.000	0.009
pH pH units 8.3 7.5 7.5 a 1.085 1.000 8.136 7.500 7.610 Sulphate (total) mg/l 405 196 400 a 0.245 1.000 7.896 7.500 7.466 Sulphate (total) mg/l 409 362.333333 362.333333 g2 1 1.000 399.297 362.383 371.188 Bicarbonate mg/l 1839 1167 2500 b 1 3.293 3553.607 3824.651 1293.792 BOD mg/l 1 20 2000 g 0.06 1.000 1.218 20.000 0.1184 COD mg/l 1 20 20 20 g 0.06 1.000 n/a m/a 0.00005 COD mg/l 0.00005 0.00005 n/a n/a n/a 1.00 n/a 0.0000 0.0000 0.0000 0.0000 0.0000 0.00005 0.00005 0.00005 0		0		0.05		a	1.00		0.050	0.050	
pH 7 7.5 7.5 7.5 8 0.945 1.000 7.609 7.500 7.406 Sulphate (fould) mg/l 405 196 400 a 2 3.193 688.091 625.828 223.433 371.138 Bicarbonate mg/l 409 362.3333333 362.3333333 g 1 1.000 399.297 382.333 377.138 Electrical Conductivity mg/l 1 200 b 1 3.93 5.530 5.800 0.000 0.189 GOD mg/l 1 20 20 g 0.60 1.000 n/a 0.0000 1.6415 Acenaphthylene mg/l 0.00005 0.00005 n/a n/a 1.00 n/a 0.00005 0.00005 Acenaphthylene mg/l 0.00005 0.00005 0.00005 g 1.00 n/a 0.00005 0.0001 0.00005 0.0001 0.0000 0.0001 0.00005 0.00005 0.0001	pH	<u>u</u>				a		1.000	8.136		
Suphate fortain mg/l 405 196 400 a 2 3.193 688.091 625.828 225.434 Bicarbonate mg/l 409 362.333333 362.333333 g 1 1.000 399.297 382.3357 3842.651 1293.792 BOD mg/l 1 20 200 g 0.066 1.500 0.000 0.184 COD mg/l 1 20 20 g 0.066 1.000 1.218 20.000 16.415 Acenaphthene mg/l 0.00005 0.00005 n/a n/a 1.00 n/a 0.00005 Acenaphthene mg/l 0.00005 0.00005 n/a n/a 1.00 n/a 0.00005 Anthracene mg/l 0.00005 0.00005 0.00005 0.00003 0.00003 0.00003 0.00003 0.00003 0.00003 0.00003 0.00003 0.00003 0.00003 0.00003 0.00003 0.00003 0.00003 0.00003	рН		7	7.5	7.5	а	0.945	1.000	7.089	7.500	7.406
Bicarbonate mg/l 409 362.3333333 362.3333333 g 1 1.000 399.297 362.333 371.138 Electrical Conductivity mg/l 1839 1167 2500 b 1 3.293 3553.507 3842.651 1293.792 BOD mg/l 1 20 20 g 0.06 1.000 1.218 20.000 16.415 Acenaphthene mg/l 0.00005 0.00005 n/a n/a 1.00 n/a 0.00005 Acenaphthylene mg/l 0.00005 0.00005 n/a n/a 1.00 n/a 0.00005 Acenaphthylene mg/l 0.00005 0.00005 0.0001 d 0.000 0.0000 0.00005 Acenaphthylene mg/l 0.00005 0.00005 0.001 d 0.00 0.0000 0.00003 0.00003 0.00003 0.00003 0.00003 0.00003 0.00003 0.00003 0.00003 0.00003 0.00003 0.00003 0	Sulphate (total)	mg/l	405	196	400	а	2	3.193	688.091	625.828	235.434
BOD mg/l 1 3 c 5.300 15.900 0.0000 0.188 COD mg/l 1 20 20 g 0.06 1.000 1.218 20.000 0.16415 Acenaphthene mg/l 0.00005 0.00005 n/a n/a 1.000 n/a 0.00005 Acenaphthylene mg/l 0.00005 0.00005 n/a n/a 1.000 n/a 0.00005 Anthracene mg/l 0.00005 0.00005 0.00005 0.00005 0.00005 0.00005 0.00001 0.00003 0.00005 Benzo (a) anthracene mg/l 0.00005 0.00005 0.00005 0.00005 0.00005 0.00005 0.00001 0.00002 0.00006 Benzo (b/i Ntranthene mg/l 0.00005 0.00005 0.00018 d 1.79 4.106 0.0001 0.00002 0.00006 Dibenzo (a) Intracene mg/l 0.00005 0.00018 d 1.79 4.106 0.0001 <	Bicarbonate	mg/l	409	362.3333333	362.3333333	g	1	1.000	399.297	362.333	371.138
COD mg/l 1 20 20 g 0.06 1.000 1.218 20.000 16.415 Acenaphthene mg/l 0.00005 0.00005 n/a n/a 1.00 n/a 0.0005 Acenaphthylene mg/l 0.00005 0.00005 n/a n/a 1.00 n/a 0.00005 Anthracene mg/l 0.00005 0.00005 0.00005 g 1.00 1.000 0.000 0.00005 Benzo (a) anthracene mg/l 0.00005 0.00005 0.00005 g 1.00 1.000 0.0000 0.00005 Benzo (a) pyrene mg/l 0.00005 0.00005 0.00005 g 1.56 1.000 0.0001 0.0002 0.00006 Benzo (a) pyrene mg/l 0.00005 0.00018 d 1.56 1.000 0.0001 0.0002 0.00006 Benzo (a) anthracene mg/l 0.00005 0.00012 d 1.00 1.00 0.0000 0.0000 0.00002 <td>Electrical Conductivity</td> <td>mg/l</td> <td>1839</td> <td>1167</td> <td>2500</td> <td>b</td> <td>1</td> <td>3.293</td> <td>3553.507</td> <td>3842.651</td> <td>1293.792</td>	Electrical Conductivity	mg/l	1839	1167	2500	b	1	3.293	3553.507	3842.651	1293.792
COD mg/l 1 20 20 g 0.06 1.000 1.218 20.000 16.415 Acenaphthene mg/l 0.00005 0.00005 n/a n/a 1.00 n/a 0.0005 Acenaphthylene mg/l 0.00005 0.00005 n/a n/a 1.00 n/a 0.00005 Anthracene mg/l 0.00005 0.00005 0.00005 g 1.00 1.000 0.000 0.00005 Benzo (a) anthracene mg/l 0.00005 0.00005 0.00005 g 1.00 1.000 0.0000 0.00005 Benzo (a) pyrene mg/l 0.00005 0.00005 0.00005 g 1.56 1.000 0.0001 0.0002 0.00006 Benzo (a) pyrene mg/l 0.00005 0.00018 d 1.56 1.000 0.0001 0.0002 0.00006 Benzo (a) anthracene mg/l 0.00005 0.00012 d 1.00 1.00 0.0000 0.0000 0.00002 <td></td>											
n n	BOD	mg/l	1		3	С	5.30	5.300	15.900	0.000	0.189
Acenaphthylene mg/l 0.00005 0.00005 n/a n/a 1.00 n/a 0.0000 Anthracene mg/l 0.00005 0.00005 0.00005 g 1.00 1.000 0.000 0.0001 0.00005 Benzo (a) anthracene mg/l 0.00005 0.00005 0.001 d 1.00 5.085 0.001 0.00003 0.00005 Benzo (a) anthracene mg/l 0.00009 0.00005 0.00005 g 1.56 1.000 0.0001 0.00005 Benzo (b/k) fluoranthene mg/l 0.00011 0.00005 0.00036 d 1.56 4.703 0.001 0.0002 0.00006 Benzo (gh) perylene mg/l 0.00005 0.00018 d 1.79 4.106 0.000 0.0002 0.00006 Chrysene mg/l 0.00005 0.00012 d d 1.00 0.000 0.00005 0.00005 0.00005 0.00005 0.0000 0.0001 0.00006 0.00005 0.00005	COD	mg/l	1	20	20	g	0.06	1.000	1.218	20.000	16.415
Acenaphthylene mg/l 0.00005 0.00005 n/a n/a 1.00 n/a 0.0000 Anthracene mg/l 0.00005 0.00005 0.00005 g 1.00 1.000 0.000 0.0001 0.00005 Benzo (a) anthracene mg/l 0.00005 0.00005 0.001 d 1.00 5.085 0.001 0.00003 0.00005 Benzo (a) anthracene mg/l 0.00009 0.00005 0.00005 g 1.56 1.000 0.0001 0.00005 Benzo (b/k) fluoranthene mg/l 0.00011 0.00005 0.00036 d 1.56 4.703 0.001 0.0002 0.00006 Benzo (gh) perylene mg/l 0.00005 0.00018 d 1.79 4.106 0.000 0.0002 0.00006 Chrysene mg/l 0.00005 0.00012 d d 1.00 0.000 0.00005 0.00005 0.00005 0.00005 0.0000 0.0001 0.00006 0.00005 0.00005											
Anthracene mg/l 0.00005 0.00005 0.00005 g 1.00 0.000 0.0001 0.00005 Benzo (a) pyrene mg/l 0.00005 0.0001 d 1.00 5.085 0.001 0.0003 0.00005 Benzo (a) pyrene mg/l 0.00009 0.00005 0.00005 g 1.56 1.000 0.000 0.0001 0.00006 Benzo (a) pyrene mg/l 0.00011 0.00005 0.00036 d 1.56 4.703 0.001 0.0002 0.00006 Benzo (b/k) fluoranthene mg/l 0.00011 0.00005 0.0018 d 1.79 4.106 0.000 0.0002 0.00006 Chrysene mg/l 0.00005 0.0012 d d 1.00 1.001 0.0003 0.00005 Dibenzo (a)) anthracene mg/l 0.00005 0.00005 n/a n/a 1.44 n/a 0.001 0.0000 0.0001 0.00005 Fluorene mg/l 0.00005 0.00005	Acenaphthene	mg/l	0.00005	0.00005	n/a	n/a	1.00		n/a		0.00005
Benzo (a) anthracene mg/l 0.00005 0.0001 d 1.00 5.085 0.001 0.0003 0.00005 Benzo (a) pyrene mg/l 0.00009 0.00005 0.00005 g 1.56 1.000 0.0001 0.00005 Benzo (a/k) fluoranthene mg/l 0.00009 0.00005 0.00036 d 1.56 4.703 0.0011 0.0002 0.00006 Benzo (a/k) iperylene mg/l 0.00011 0.00005 0.00018 d 1.79 4.106 0.000 0.0002 0.00006 Chrysene mg/l 0.00005 0.00012 d 1.00 5.121 0.001 0.0003 0.00005 Dibenzo (ah) anthracene mg/l 0.00005 0.00005 g 1.00 1.000 0.000 0.0001 0.00005 Fluoranthene mg/l 0.00005 0.00005 g 1.00 1.000 n/a 0.00005 Fluoranthene mg/l 0.00005 0.00005 0.00005 g 1.79	Acenaphthylene	mg/l	0.00005	0.00005	n/a	n/a	1.00		n/a		0.00005
Benzo (a) pyrene mg/l 0.00009 0.00005 0.00005 g 1.56 1.000 0.000 0.0001 0.00006 Benzo (p/k) fluoranthene mg/l 0.00009 0.00005 0.00036 d 1.56 4.703 0.001 0.0002 0.00006 Benzo (p/k) fluoranthene mg/l 0.00011 0.00005 0.00018 d 1.79 4.106 0.000 0.0002 0.00006 Chrysene mg/l 0.00005 0.00015 0.0012 d 1.00 5.121 0.001 0.0003 0.00005 Dibenzo (ah) anthracene mg/l 0.00005 0.00005 n/a n/a 1.44 n/a n/a 0.00006 Dibenzo (ah) anthracene mg/l 0.00005 0.00005 n/a n/a 1.00 n/a 0.0000 0.0001 0.00005 Dibenzo (ah) anthracene mg/l 0.00005 0.00005 n/a n/a 1.00 n/a 0.00001 0.00005 Fluoranthene mg/l	Anthracene	mg/l	0.00005	0.00005	0.00005	g	1.00	1.000	0.000	0.0001	0.00005
Benzo (b/k) fluoranthene mg/l 0.00009 0.00005 0.00036 d 1.56 4.703 0.001 0.0002 0.00006 Benzo (ghi) perylene mg/l 0.00011 0.00005 0.00018 d 1.79 4.106 0.000 0.0002 0.00006 Chrysene mg/l 0.00005 0.00005 0.0012 d 1.00 5.121 0.001 0.0003 0.00006 Dibenzo (ah) anthracene mg/l 0.00005 0.00005 n/a n/a 1.44 n/a 0.0000 0.00006 Fluoranthene mg/l 0.00005 0.00005 0.00005 g 1.00 1.000 0.000 0.0001 0.00005 Fluoranthene mg/l 0.00005 0.00005 n/a n/a 1.00 n/a 0.0000 0.0001 0.00005 Fluoranthene mg/l 0.00005 0.00005 0.011 a 1.30 5.279 0.013 0.00003 0.00005 Naphthalene mg/l 0.0	Benzo (a) anthracene	mg/l	0.00005	0.00005	0.001	d	1.00	5.085	0.001	0.0003	0.00005
Benzo (ghi) perylene mg/l 0.00011 0.00005 0.00018 d 1.79 4.106 0.000 0.0002 0.00006 Chrysene mg/l 0.00005 0.00005 0.0012 d 1.00 5.121 0.001 0.0003 0.00005 Dibenzo (ah) antracen mg/l 0.00008 0.00005 n/a n/a 1.44 n/a n/a 0.0000 Fluoranthene mg/l 0.00005 0.00005 0.00005 g 1.00 0.000 0.0001 0.00005 Fluorene mg/l 0.00005 0.00005 n/a n/a 1.00 n/a 0.0000 0.00005 Indeno (123-cd) pyrene mg/l 0.00005 0.00005 0.01 a 1.30 5.279 0.013 0.0003 0.00005 Naphtalene mg/l 0.00005 0.00005 n/a n/a 1.00 n/a 0.0003 0.00005 Pyrene mg/l 0.00005 0.00015 0.001 5.203 0.	Benzo (a) pyrene	mg/l	0.00009	0.00005	0.00005	g	1.56	1.000	0.000	0.0001	0.00006
Chrysene mg/l 0.00005 0.00005 0.0012 d 1.00 5.121 0.001 0.0003 0.00005 Dibenzo (ah) anthracene mg/l 0.00005 0.00005 n/a n/a 1.44 n/a 0.0000 Fluoranthene mg/l 0.00005 0.00005 0.00005 g 1.00 1.00 0.000 0.0001 0.00005 Fluorene mg/l 0.00005 0.00005 n/a n/a 1.00 n/a 0.00005 Indeno (123-cd) pyrene mg/l 0.00005 0.00005 0.01 a 1.30 5.279 0.013 0.0003 0.00005 Naphthalene mg/l 0.00005 0.0005 0.03 d 1.00 n/a 0.0003 0.00005 Prene mg/l 0.00005 0.0005 0.033 d 1.00 n/a 0.0003 0.00005 Pyrene mg/l 0.00005 0.00015 0.0015 b 1.72 1.000 0.0002 0	Benzo (b/k) fluoranthene	mg/l	0.00009	0.00005	0.00036	d	1.56	4.703	0.001	0.0002	0.00006
Chrysene mg/l 0.00005 0.00005 0.0012 d 1.00 5.121 0.001 0.0003 0.00005 Dibenzo (ah) anthracene mg/l 0.00005 0.00005 n/a n/a 1.44 n/a 0.0000 0.00005 Fluoranthene mg/l 0.00005 0.00005 0.00005 g 1.00 1.000 0.000 0.0001 0.00005 Fluoranthene mg/l 0.00005 0.00005 n/a n/a 1.00 n/a 0.000 0.0001 0.00005 Indeno (123-cd) pyrene mg/l 0.00007 0.00005 0.00005 g 1.79 1.000 0.000 0.0001 0.00005 Naphthalene mg/l 0.00005 0.001 a 1.30 5.279 0.013 0.0003 0.00005 Phenanthrene mg/l 0.00005 0.00015 n/a n/a 1.00 n/a 0.0003 0.00005 Pyrene mg/l 0.00005 0.00015 n/a n/	Benzo (ghi) perylene	mg/l	0.00011	0.00005	0.00018	d	1.79	4.106	0.000	0.0002	0.00006
Fluoranthene mg/l 0.00005 0.00005 0.00005 g 1.00 1.000 0.000 0.0001 0.00005 Fluorene mg/l 0.00005 0.00005 n/a n/a 1.00 n/a 0.0000 0.00005 Indeno (123-cd) pyrene mg/l 0.00011 0.00005 0.00005 g 1.79 1.000 0.000 0.0001 0.00005 Naphthalene mg/l 0.00005 0.00005 0.01 a 1.30 5.279 0.013 0.0003 0.00005 Phenanthrene mg/l 0.00005 0.0005 0.03 d 1.00 n/a 0.0003 0.00005 Pyrene mg/l 0.00005 0.00005 n/a n/a 1.00 n/a 0.0002 0.00005 Pyrene mg/l 0.00031 0.00015 0.00015 b 1.72 1.000 0.000 0.0002 0.0002 PAH sum of 4 mg/l 0.0005 0.00015 0.0015 b <td< td=""><td>Chrysene</td><td>mg/l</td><td>0.00005</td><td>0.00005</td><td>0.0012</td><td>d</td><td>1.00</td><td>5.121</td><td>0.001</td><td>0.0003</td><td>0.00005</td></td<>	Chrysene	mg/l	0.00005	0.00005	0.0012	d	1.00	5.121	0.001	0.0003	0.00005
Fluoranthene mg/l 0.00005 0.00005 0.00005 g 1.00 1.000 0.000 0.0001 0.00005 Fluorene mg/l 0.00005 0.00005 n/a n/a 1.00 n/a 0.0000 0.00005 Indeno (123-cd) pyrene mg/l 0.00011 0.00005 0.00005 g 1.79 1.000 0.000 0.0001 0.00005 Naphthalene mg/l 0.00005 0.00005 0.01 a 1.30 5.279 0.013 0.0003 0.00005 Phenanthrene mg/l 0.00005 0.0005 0.03 d 1.00 n/a 0.0003 0.00005 Pyrene mg/l 0.00005 0.00005 n/a n/a 1.00 n/a 0.0002 0.00005 Pyrene mg/l 0.00031 0.00015 0.00015 b 1.72 1.000 0.000 0.0002 0.0002 PAH sum of 4 mg/l 0.0005 0.00015 0.0015 b <td< td=""><td>Dibenzo (ah) anthracene</td><td>mg/l</td><td>0.00008</td><td>0.00005</td><td>n/a</td><td>n/a</td><td>1.44</td><td></td><td>n/a</td><td></td><td>0.00006</td></td<>	Dibenzo (ah) anthracene	mg/l	0.00008	0.00005	n/a	n/a	1.44		n/a		0.00006
Indeno (123-cd) pyrene mg/l 0.00011 0.00005 0.00005 g 1.79 1.000 0.000 0.0001 0.00006 Naphthalene mg/l 0.00007 0.00005 0.01 a 1.30 5.279 0.013 0.0003 0.00005 Phenanthrene mg/l 0.00005 0.00005 0.03 d 1.00 5.279 0.013 0.0003 0.00005 Pyrene mg/l 0.00005 0.00005 n/a n/a 1.00 n/a 0.0002 0.00005 PAH sum of 4 mg/l 0.00011 0.00015 0.00015 b 1.72 1.000 0.0002	Fluoranthene	mg/l	0.00005	0.00005	0.00005	g	1.00	1.000	0.000	0.0001	0.00005
Naphthalene mg/l 0.00007 0.00005 0.01 a 1.30 5.279 0.013 0.0003 0.00005 Phenanthrene mg/l 0.00005 0.00005 0.03 d 1.00 5.293 0.030 0.0003 0.00005 Pyrene mg/l 0.00005 0.00005 n/a n/a 1.00 n/a 0.000 0.00005 PAH sum of 4 mg/l 0.00011 0.00015 0.00015 b 1.72 1.000 0.000 0.0002 0.0002 Cresols mg/l 0.00054 0.00015 b 1.72 1.000 0.0000 0.0002 0.0002 Xylenols mg/l 0.00054 10 d 5 5.300 5.300 0.0000 0.0002 Phenol mg/l 0.0022 0.0005 0.03 a 2.68 5.300 5.830 0.003 0.0012		mg/l	0.00005	0.00005	n/a	n/a	1.00		n/a		0.00005
Naphthalene mg/l 0.00007 0.00005 0.01 a 1.30 5.279 0.013 0.0003 0.00005 Phenanthrene mg/l 0.00005 0.00005 0.03 d 1.00 5.293 0.030 0.0003 0.00005 Pyrene mg/l 0.00005 0.00005 n/a n/a 1.00 n/a 0.000 0.00005 PAH sum of 4 mg/l 0.00011 0.00015 0.00015 b 1.72 1.000 0.000 0.0002 0.0002 Cresols mg/l 0.00054 0.00015 b 1.72 1.000 0.0000 0.0002 0.0002 Xylenols mg/l 0.00054 10 d 5 5.300 5.300 0.0000 0.0002 Phenol mg/l 0.0022 0.0005 0.03 a 2.68 5.300 5.830 0.003 0.0012	Indeno (123-cd) pyrene	mg/l	0.00011	0.00005	0.00005	g	1.79	1.000	0.000	0.0001	0.00006
Phenanthrene mg/l 0.00005 0.00005 0.03 d 1.00 5.293 0.030 0.0003 0.00005 Pyrene mg/l 0.00005 0.00005 n/a n/a 1.00 n/a 0.0000 0.00005 PAH sum of 4 mg/l 0.00031 0.00015 0.00015 b 1.72 1.000 0.000 0.0002 0.00002 Cresols mg/l 0.0005 10 d 5 5.300 53.000 0.0000 0.0002 Xylenols mg/l 0.0022 0.0005 0.03 a 2.68 5.228 0.080 0.003 0.001	Naphthalene	mg/l				a	1.30	5.279	0.013	0.0003	
Pyrene mg/l 0.00005 0.00005 n/a n/a 1.00 n/a m/a 0.00005 PAH sum of 4 mg/l 0.00031 0.00015 0.00015 b 1.72 1.000 0.0000 0.0002 0.00002 Cresols mg/l 0.0005 10 d 5 5.300 53.000 0.0000 0.0002 Xylenols mg/l 0.0022 0.0005 0.03 a 2.68 5.228 0.080 0.003 0.001	Phenanthrene										
PÅH sum of 4 mg/l 0.00031 0.00015 0.00015 b 1.72 1.000 0.000 0.0002 0.0002 Cresols mg/l 0.0005 10 d 5.300 53.000 0.0000 0.0002 0.00009 Xylenols mg/l 0.0022 0.0005 1.1 d 5 5.300 5.830 0.0000 0.0002 0.002 Phenol mg/l 0.0022 0.0005 0.03 a 2.68 5.228 0.080 0.003 0.001		°		0.00005		n/a			n/a		
Cresols mg/l 0.0005 10 d 5.300 5.300 0.0000 0.00009 Xylenols mg/l 0.0022 0.0005 1.1 d 5.300 5.830 0.0000 0.0000 Phenol mg/l 0.0022 0.0005 0.03 a 2.68 5.228 0.080 0.003 0.001	PAH sum of 4		0.00031	0.00015		b	1.72	1.000		0.0002	0.0002
Xylenols mg/l 0.0094 1.1 d 5.300 5.830 0.0000 0.002 Phenol mg/l 0.0022 0.0005 0.03 a 2.68 5.228 0.080 0.003 0.001		2									
Xylenols mg/l 0.0094 1.1 d 5.300 5.830 0.0000 0.002 Phenol mg/l 0.0022 0.0005 0.03 a 2.68 5.228 0.080 0.003 0.001	Cresols	mg/l	0.0005		10	d	5	5.300	53.000	0.0000	0.00009
Phenol mg/l 0.0022 0.0005 0.03 a 2.68 5.228 0.080 0.003 0.001						d	5			0.0000	
	Phenol	0		0.0005		а	2.68				
Total TPH mg/l 0.07 0.01 0.01 b 3.41 1.430 0.034 0.013 0.021		2									
	Total TPH	mg/l	0.07	0.01	0.01	b	3.41	1.430	0.034	0.013	0.021

m3/s

371.52 m3/d

Calculation is based on 1l/s discharge of abstracted groundwater Cc = maximum contaminant concentration in abstracted groundwater (mg/l) Cu = contaminant concentration in Pond 1 (background concentration) (mg/l) $C\tau = assessment criteria Concentration (mg/l)$

Qc = Groundwater Discharge Flow rate (m3/d)

Qu = Burn Low Flow (m3/d)

DF1 = Dilution Factor using Formula 1 DF2 = Dilution Factor using Formula 2 LTC1 = Remedial target concentration (mg/l) based on DF1 LTC2 = Remedial target concentration (mg/l) based on DF2

Source

a = Freshwater EQS

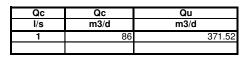
b = Water Supply (Water Quality) Regulations c = Freshwater Fisheries d = SRCeco RIVM report 711701 023 e = Dutch Intervention Value f = Maryland Cleanup Stds. g = Pond 1 (SSSI) background concentration

Table 5d. Dilution Factor and Remedial Target Concentration Calculations to discharge abstracted groundwater (average conc.) into Pond 1 (SSSI)

<u>Qu</u>				
Burn Low Flow (Q95th)	4.3	l/s	0.0043	m3/s

Dilution Factor

 $DF_{1} = \frac{\left(Q c + Q u\right)C c}{Q c C c + Q u C u} \qquad DF_{2} = \frac{CT(Qc + Qu) - QuCu}{QcCT}$



Determinand	Units	Cc	Cu	Assessment Criteria (CT)	Source	DF1	DF2	LTC1	LTC2	Final conc. In Pond 1
Aluminium	mg/l	0.058	0.08	0.08	g	0.77	1.000	0.061	0.080	0.076
Arsenic	mg/l	0.005	0.005	0.05	а	1.00	4.870	0.050	0.024	0.005
Barium	mg/L	0.000	0.08	7.1	d	0	5.252	0.000	0.420	0.065
Boron	mg/l	0.176	0.20	2	а	1	4.870	1.801	0.974	0.195
Cadmium	mg/l	0.005	0.005	0.005	а	1.00	1.000	0.005	0.005	0.005
Calcium	mg/l	155.000	120	250	b	1	3.236	306.073	388.320	126.604
Chromium	mg/l	0.014	0.003333333	0.05	а	3	5.013	0.130	0.017	0.005
ChromiumIV	mg/l	0.027		0.26	d	5.30	5.300	1.378	0.000	0.005
Copper	mg/l	0.013	0.002333333	0.028	а	2.96	4.942	0.083	0.012	0.004
Iron	mg/l	0.513	0.073333333	1	а	3	4.985	3.283	0.366	0.156
Lead	mg/l	0.014	0.002666667	0.02	а	2.90	4.727	0.058	0.013	0.005
Magnesium	mg/l	63.125	35	50	b	2	2.290	78.306	80.150	40.307
Manganese	mg/l	0.113	0.303333333	0.303333333	g	0	1.000	0.129	0.303	0.267
Mercury	mg/l	0.001	0.001	0.001	а	1.00	1.000	0.001	0.001	0.001
Potassium	mg/l	5.125	6.17	12	b	1	3.089	10.297	19.060	5.973
Nickel	mg/l	0.010	0.01	0.20	а	1.00	5.085	0.200	0.051	0.010
Sodium	mg/l	50.250	90	170	а	1	3.024	103.545	272.118	82.500
Selenium	mg/l	0.005	0.005	0.05	f	1.00	4.870	0.050	0.024	0.005
Zinc	mg/l	0.023	0.04	0.125	а	0.62	3.924	0.077	0.157	0.037
GRO	mg/l	0.016	0.01	0.047	f	1	4.385	0.068	0.044	0.011
DRO	mg/l	0.010	0.01	0.047	f	1.00	4.385	0.047	0.044	0.010
Methyl-tert-Butyl Ether	mg/l	0.010		0.1	е	5	5.300	0.530	0.000	0.002
PCB (total)	mg/l	0.000005	0.000005	0.03	а	1.00	5.299	0.030	0.00003	0.000005
Nitrate	mg/L	0.750	7.4	50	b	0.12	4.664	6.102	34.511	6.145
Ammonia as NH4	mg/l	0.293	0.263333333	0.5	b	1.09	3.035	0.545	0.799	0.269
Chloride	mg/l	121.750	97.2	250	а	1	3.628	298.899	352.657	101.832
Cyanide(total)	mg/l	0.050		0.05	b	5	5.300	0.265	0.000	0.009
Cyanide(free)	mg/l	0.050	0.05	0.05	g	1.00	1.000	0.050	0.050	0.050
pH	pH units	7.291	7.5	7.5	а	0.977	1.000	7.329	7.500	7.461
pH		7.000	7.5	7.5	а	0.945	1.000	7.089	7.500	7.406
Sulphate (total)	mg/l	247.364	196	400	а	1	3.193	481.039	625.828	205.691
Bicarbonate	mg/l	476.667	362.3333333	362.3333333	g	1	1.000	449.882	362.333	383.906
Electrical Conductivity	mg/l	1407.400	1167	2500	b	1	3.293	2902.194	3842.651	1212.358
BOD	mg/l	1		3	С	5.30	5.300	15.900	0.000	0.189
COD	mg/l	1	20	20	g	0.06	1.000	1.218	20.000	16.415
				,	,			,		0.0000/
Acenaphthene	mg/l	0.00002	0.00005	n/a	n/a	0.35		n/a		0.00004
Acenaphthylene	mg/l	0.00002	0.00005	n/a	n/a	0.35		n/a		0.00004
Anthracene	mg/l	0.00002	0.00005	0.00005	g	0.35	1.000	0.000	0.0001	0.00004
Benzo (a) anthracene	mg/l	0.00002	0.00005	0.001	d	0.37	5.085	0.000	0.0003	0.00004
Benzo (a) pyrene	mg/l	0.00004	0.00005	0.00005	g	0.87	1.000	0.000	0.0001	0.00005
Benzo (b/k) fluoranthene	mg/l	0.00004	0.00005	0.00036	d	0.85	4.703	0.000	0.0002	0.00005
Benzo (ghi) perylene	mg/l	0.00005	0.00005	0.00018	d	1.06	4.106	0.000	0.0002	0.00005
Chrysene	mg/l	0.00002	0.00005	0.0012	d	0.37	5.121	0.000	0.0003	0.00004
Dibenzo (ah) anthracene	mg/l	0.00004	0.00005	n/a	n/a	0.85	4 000	n/a	0.0001	0.00005
Fluoranthene	mg/l	0.00002	0.00005	0.00005	g	0.45	1.000	0.000	0.0001	0.00004
Fluorene	mg/l	0.00002	0.00005	n/a	n/a	0.35	1 000	n/a	0.0001	0.00004
Indeno (123-cd) pyrene	mg/l	0.00005	0.00005	0.00005	g	1.06		0.000	0.0001	0.00005
Naphthalene	mg/l	0.00005	0.00005	0.01	a	0.94	5.279	0.009	0.0003	0.00005
Phenanthrene	mg/l	0.00002	0.00005	0.03	d	0.53	5.293	0.016	0.0003	0.00005
Pyrene	mg/l	0.00002	0.00005	n/a	n/a	0.40		n/a	0.0000	0.00004
PAH sum of 4	mg/l	0.00015	0.00015	0.00015	b	0.99	1.000	0.000	0.0002	0.0001
Crocole	mc/l	0.0005		10	4	E	E 200	E2 000	0.0000	0.00009
Cresols	mg/l	0.0005		1.1	d d	5		53.000	0.0000 0.0000	
Xylenols Rhonol	mg/l		0.0005		-	5		5.830		0.0009
Phenol	mg/l	0.0004	0.0005	0.03	а	0.82	5.228	0.024	0.003	0.0005
Total TPH	mg/l	0.04	0.01	0.01	b	2.69	1.430	0.027	0.013	0.015
TULAITETT	nig/i	0.04	0.01	0.01	U	2.09	1.430	0.027	0.013	0.013

371.52 m3/d

Calculation is based on 1l/s discharge of abstracted groundwater Cc = average contaminant concentration in abstracted groundwater (mg/l)<math>Cu = contaminant concentration in Pond 1 (background concentration) (mg/l) $C\tau = assessment criteria Concentration (mg/l)$

Qc = Groundwater Discharge Flow rate (m3/d)

Qu = Burn Low Flow (m3/d)

DF1 = Dilution Factor using Formula 1 DF2 = Dilution Factor using Formula 2 LTC1 = Remedial target concentration (mg/l) based on DF1 LTC2 = Remedial target concentration (mg/l) based on DF2

Source

a = Freshwater EQS b = Water Supply (Water Quality) Regulations c = Freshwater Fisheries

d = SRCeco RIVM report 711701 023 e = Dutch Intervention Value

f = Maryland Cleanup Stds.

g = Pond 1 (SSSI) background concentration

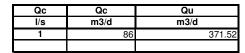
Table 5e. Dilution Factor and Remedial Target Concentration Calculations to discharge abstracted groundwater (max. conc.) into Pond 5

Qu calculation

Burn Low Flow (Q95th)	4.3	l/s	0.0043	m3/s	371.52 m3/d

Dilution Factor

$$DF_{1} = \frac{\left(Q \ c + Q \ u\right)C \ c}{Q \ c C \ c + Q \ u C \ u} \qquad DF_{2} = \frac{CT(Qc + Qu) - QuCu}{QcCT}$$



Determinand	Units	Cc	Cu	Assessment Criteria (CT)	Source	DF1	DF2	LTC1	LTC2	Final conc. In Pond 5
Aluminium	mg/l	0.14	0.09	0.09	g	1.41	1.000	0.127	0.090	0.099
Arsenic	mg/l	0.005	0.005	0.05	a	1.00	4.870	0.050	0.024	0.005
Barium	mg/L	1.12	0.07	7.1	d	4	5.258	29.659	0.368	0.268
Boron	mg/l	0.3	0.10	2	а	2	5.085	4.356	0.509	0.138
Cadmium	mg/l	0.005	0.005	0.005	а	1.00	1.000	0.005	0.005	0.005
Calcium	mg/l	205	96	250	b	2	3.649	439.665	350.285	116.566
Chromium	mg/l	0.031	0.005	0.05	а	3	4.870	0.156	0.024	0.010
ChromiumIV	mg/l	0.03		0.26	d	5.30	5.300	1.378	0.000	0.006
Copper	mg/l	0.011	0.001	0.028	а	3.81	5.146	0.107	0.005	0.003
Iron	mg/l	1.36	0.18	1	а	3	4.526	3.378	0.815	0.403
Lead	mg/l	0.017	0.004	0.02	а	2.63	4.440	0.053	0.018	0.006
Magnesium	mg/l	95	35	50	b	2	2.290	102.546	80.150	46.321
Manganese	mg/l	0.14	0.04	0.04	g	2	1.000	0.095	0.040	0.059
Mercury	mg/l	0.001	0.001	0.001	а	1.00	1.000	0.001	0.001	0.001
Potassium	mg/l	7	3.91	12	b	2	3.899	18.696	15.245	4.493
Nickel	mg/l	0.01	0.01	0.20	а	1.00	5.085	0.200	0.051	0.010
Sodium	mg/l	89	30	170	а	2	4.541	367.839	136.235	41.132
Selenium	mg/l	0.005		0.05	f	5.30	5.300	0.265	0.000	0.001
Zinc	mg/l	0.05	0.03	0.075	а	1.48	3.580	0.111	0.107	0.034
GRO	mg/l	0.01	0.01	0.047	f	1	4.385	0.047	0.044	0.010
DRO	mg/l	0.03	0.01	0.047	f	2.18	4.385	0.102	0.044	0.014
Methyl-tert-Butyl Ether	mg/l	0.01		0.1	е	5	5.300	0.530	0.000	0.002
PCB (total)	mg/l	0.000005	0.000005	0.03	а	1.00	5.299	0.030	0.00003	0.000005
Nitrate	mg/L	4.6	0.1	50	b	4.85	5.291	242.346	0.529	0.949
Ammonia as NH4	mg/l	0.48	0.31	0.5	b	1.40	2.634	0.702	0.817	0.342
Chloride	mg/l	330	46.5	250	а	3	4.500	825.078	209.259	99.991
Cyanide(total)	mg/l	0.05		0.05	b	5	5.300	0.265	0.000	0.009
Cyanide(free)	mg/l	0.05	0.05	0.05	g	1.00	1.000	0.050	0.050	0.050
pН	pH units	8.3	7.8	7.5	а	1.051	0.828	7.885	6.458	7.894
pН		7	7.8	7.5	а	0.915	0.828	6.864	6.458	7.649
Sulphate (total)	mg/l	405	150	400	а	2	3.688	817.714	553.125	198.113
Bicarbonate	mg/l	409	238	238	g	2	1.000	360.174	238.000	270.264
Electrical Conductivity	mg/l	1839	795	2500	b	2	3.933	4634.665	3126.417	991.981
DOD		4		0		5.00	E 000	15.000	0.000	0.100
BOD COD	mg/l	1		3 7	с	5.30 5.30	5.300	15.900	0.000 0.000	0.189 0.189
COD	mg/l	1		/	С	5.30	5.300	37.100	0.000	0.169
Accepthance	ma/l	0.00005	0.00005	n/a	n/a	1.00		n/a		0.00005
Acenaphthene	mg/l	0.00005	0.00005	n/a		1.00		n/a		0.00005
Acenaphthylene	mg/l mg/l	0.00005	0.00005	0.00005	n/a	1.00	1.000	0.0001	0.0001	0.00005
Anthracene Benzo (a) anthracene	mg/l	0.00005	0.00005	0.001	g d	1.00	5.085	0.001	0.0003	0.00005
	mg/l	0.00009	0.00005	0.00005	q	1.56	1.000	0.0001	0.0003	0.00005
Benzo (a) pyrene Benzo (b/k) fluoranthene	mg/l	0.00009	0.00005	0.00036	d	1.56	4.703	0.001	0.0001	0.00006
Benzo (ghi) perylene	mg/l	0.00011	0.00005	0.00018	d	1.79	4.106	0.0003	0.0002	0.00006
Chrysene	mg/l	0.00005	0.00005	0.0012	d	1.00	5.121	0.0003	0.0002	0.00005
Dibenzo (ah) anthracene	mg/l	0.00003	0.00005	n/a	n/a	1.44	5.121	n/a	0.0003	0.00005
Fluoranthene	mg/l	0.00005	0.00005	0.00005	q	1.00	1.000	0.0001	0.0001	0.00005
Fluorene	mg/l	0.00005	0.00005	0.00000	n/a	1.00	1.000	n/a	0.0001	0.00005
Indeno (123-cd) pyrene	mg/l	0.00011	0.00005	0.00005	q	1.79	1.000	0.000	0.0001	0.00006
Naphthalene	mg/l	0.00007	0.00005	0.01	a	1.30			0.0003	0.00005
Phenanthrene	mg/l	0.00005	0.00005	0.03	d	1.00	5.293	0.030	0.0003	0.00005
Pyrene	mg/l	0.00005	0.00005	n/a	n/a	1.00	0.200	n/a	0.0000	0.00005
PAH sum of 4	mg/l	0.00031	0.00015	0.00015	g	1.72	1.000	0.000	0.0002	0.00003
	iiig/i	0.00001	0.00010	0.00010	9	1.72	1.000	0.000	0.0002	0.0002
Cresols	mg/l	0.0005		10	d	5	5.300	53.000	0.000	0.00009
Xylenols	mg/l	0.0094		1.1	d	5		5.830	0.000	0.002
Phenol	mg/l	0.0022		0.03	a	5.30		0.159	0.000	0.0002
	iiig/i	0.0022		0.00	<u> </u>	0.00	0.000	0.100	0.000	3.0004
Total TPH	mg/l	0.07	0.01	0.01	b	3.41	1.430	0.034	0.013	0.021
		0.01	0.0.	0101	· ~	Ş. 11		0.001	0.010	0:021

Calculation is based on 11/s discharge of abstracted groundwater

Cc = maximum contaminant concentration in abstracted groundwater (mg/l)

Cu = contaminant concentration in Pond 5 (background concentration) (mg/l)

CT = assessment criteria Concentration (mg/l)

Qc = Groundwater Discharge Flow rate (m3/d)Qu = Burn Low Flow (m3/d)DF1 = Dilution Factor using Formula 1

DF2 = Dilution Factor using Formula 2

LTC1 = Remedial target concentration (mg/l) based on DF1

LTC2 = Remedial target concentration (mg/l) based on DF2

Source a = Freshwater EQS

b = Water Supply (Water Quality) Regulations c = Freshwater Fisheries

d = SRCeco RIVM report 711701 023 e = Dutch Intervention Value f = Maryland Cleanup Stds. g = Pond 5 background concentration

Table 5f. Dilution Factor and Remedial Target Concentration Calculations to discharge abstracted groundwater (average conc.) into Pond 5

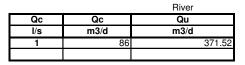
<u>Qu</u>

Burn Low Flow (Q95th) 371.52 m3/d 4.3 l/s 0.0043 m3/s

Dilution Factor

 $DF_2 = \frac{C_T(Q_c + Q_u) - Q_u C_u}{Q_c C_T}$





 $DF_{-1} = \frac{\left(Q_{c}+Q_{u}\right)C_{c}}{Q_{c}C_{c}+Q_{u}C_{u}}$

Groundwater Pond 5

Determinand	Units	Cc	Cu	Assessment Criteria (C⊤)	Source	DF1	DF2	LTC2-1	LTC2-2	Final conc. In Pond 5
Aluminium	mg/l	0.058	0.09	0.09	g	0.69	1.000	0.062	0.090	0.084
Arsenic	mg/l	0.005	0.005	0.05	а	1.00	4.870	0.050	0.024	0.005
Barium	mg/L	0.000	0.07	7.1	d	0	5.258	0.000	0.368	0.057
Boron	mg/l	0.176	0.10	2	а	2	5.085	3.079	0.509	0.114
Cadmium	mg/l	0.005	0.005	0.005	а	1.00	1.000	0.005	0.005	0.005
Calcium	mg/l	155.000	96	250	b	1	3.649	361.703	350.285	107.132
Chromium	mg/l	0.014	0.005	0.05	а	2	4.870	0.104	0.024	0.007
ChromiumIV	mg/l	0.027		0.26	d	5.30	5.300	1.378	0.000	0.005
Copper	mg/l	0.013	0.001	0.028	а	3.96	5.146	0.111	0.005	0.003
Iron	mg/l	0.513	0.18	1	а	2	4.526	2.113	0.815	0.243
Lead	mg/l	0.014	0.004	0.02	а	2.36	4.440	0.047	0.018	0.006
Magnesium	mg/l	63.125	35	50	b	2	2.290	78.306	80.150	40.307
Manganese	mg/l	0.113	0.04	0.04	g	2	1.000	0.084	0.040	0.054
Mercury	mg/l	0.001	0.001	0.001	а	1.00	1.000	0.001	0.001	0.001
Potassium	mg/l	5.125	3.91	12	b	1	3.899	14.858	15.245	4.139
Nickel	mg/l	0.010	0.01	0.20	а	1.00	5.085	0.200	0.051	0.010
Sodium	mg/l	50.250	30	170	а	1	4.541	252.582	136.235	33.821
Selenium	mg/l	0.005		0.05	f	5.30	5.300	0.265	0.000	0.001
Zinc	mg/l	0.023	0.03	0.075	а	0.79	3.580	0.060	0.107	0.029
GRO	mg/l	0.016	0.01	0.047	f	1	4.385	0.068	0.044	0.011
DRO	mg/l	0.010	0.01	0.047	f	1.00	4.385	0.047	0.044	0.010
Methyl-tert-Butyl Ether	mg/l	0.010		0.1	е	5	5.300	0.530	0.000	0.002
PCB (total)	mg/l	0.000005	0.000005	0.03	а	1.00	5.299	0.030	0.00003	0.000005
Nitrate	mg/L	0.750	0.1	50	b	3.37	5.291	168.432	0.529	0.223
Ammonia as NH4	mg/l	0.293	0.31	0.5	b	0.96	2.634	0.478	0.817	0.307
Chloride	mg/l	121.750	46.5	250	а	2	4.500	501.457	209.259	60.698
Cyanide(total)	mg/l	0.050		0.05	b	5	5.300	0.265	0.000	0.009
Cyanide(free)	mg/l	0.050	0.05	0.05	g	1.00	1.000	0.050	0.050	0.050
pН	pH units	7.291	7.8	7.5	а	0.946	0.828	7.098	6.458	7.704
рН		7.000	7.8	7.5	а	0.915	0.828	6.864	6.458	7.649
Sulphate (total)	mg/l	247.364	150	400	а	1	3.688	587.665	553.125	168.370
Bicarbonate	mg/l	476.667	238	238	g	2	1.000	400.827	238.000	283.031
Electrical Conductivity	mg/l	1407.400	795	2500	b	2	3.933	3864.160	3126.417	910.547
202						5.00	5 000	15.000	0.000	0.100
BOD	mg/l	1		3	С	5.30	5.300	15.900	0.000	0.189
COD	mg/l	1		7	С	5.30	5.300	37.100	0.000	0.189
Accepthance		0.00002	0.00005	2/2	m/n	0.05		n/n		0.00001
Acenaphthene	mg/l	0.00002	0.00005 0.00005	n/a n/a	n/a	0.35 0.35		n/a		0.00004 0.00004
Acenaphthylene	mg/l	0.00002	0.00005	0.00005	n/a	0.35	1.000	n/a 0.00002	0.0001	0.00004
Anthracene	mg/l	0.00002	0.00005	0.00003	g d	0.35	5.085	0.00002	0.0001	0.00004
Benzo (a) anthracene	mg/l	0.00002	0.00005	0.0005		0.37	1.000	0.0004	0.0003	0.00004
Benzo (a) pyrene	mg/l			0.00036	g		4.703		0.0001	
Benzo (b/k) fluoranthene Benzo (ghi) perylene	mg/l	0.00004 0.00005	0.00005 0.00005	0.00018	d d	0.85	4.703	0.0003	0.0002	0.00005 0.00005
	mg/l	0.00003	0.00005	0.0012	d	0.37	5.121	0.0002	0.0002	0.00003
Chrysene Dibenzo (ah) anthracene	mg/l mg/l	0.00002	0.00005	n/a	n/a	0.37	5.121	n/a	0.0003	0.00004
Fluoranthene		0.00004	0.00005	0.00005		0.65	1.000	0.00002	0.0001	0.00005
Fluorene	mg/l	0.00002	0.00005		g p/o	0.45	1.000		0.0001	0.00004
	mg/l			n/a	n/a		1 000	n/a	0.0001	
Indeno (123-cd) pyrene	mg/l	0.00005	0.00005	0.00005	g	1.06	1.000	0.0001		0.00005
Naphthalene Phenanthrene	mg/l	0.00005	0.00005	0.01	a d	0.94	5.279 5.293	0.009	0.0003	0.00005
	mg/l		0.00005	0.03			5.293		0.0003	0.00005
Pyrene	mg/l	0.00002	0.00005	n/a	n/a	0.40	1 000	n/a	0.0000	0.00004
	mg/l	0.00015	0.00015	0.00015	g	0.99	1.000	0.0001	0.0002	0.0001
PAH sum of 4	0									
		0.0005		10	-1		F 000	50.000	0.000	0.00000
Cresols	mg/l	0.0005		10	d	5	5.300	53.000	0.000	0.00009
Cresols Xylenols	mg/l mg/l	0.0005		1.1	d	5	5.300	5.830	0.000	0.00009
Cresols	mg/l					-				
Cresols Xylenols	mg/l mg/l	0.0005	0.01	1.1	d	5	5.300	5.830	0.000	0.00009

Calculation is based on 1l/s discharge of abstracted groundwater Cc = average contaminant concentration in abstracted groundwater (mg/l)

Cu = contaminant concentration in Pond 5 (background concentration) (mg/l)

CT = assessment criteria Concentration (mg/l) $\begin{array}{l} C = assessment citeria concentration (high) \\ Qc = Groundwater Discharge Flow rate (m3/d) \\ Qu = Burn Low Flow (m3/d) \\ DF1 = Dilution Factor using Formula 1 \\ DF2 = Dilution Factor using Formula 2 \\ C = C = C \\ C =$

LTC1 = Remedial target concentration (mg/l) based on DF1 LTC2 = Remedial target concentration (mg/l) based on DF2

Source

a = Freshwater EQS b = Water Supply (Water Quality) Regulations

c = Freshwater Fisheries

d = SRCeco RIVM report 711701 023 e = Dutch Intervention Value f = Maryland Cleanup Stds. g = Pond 5 background concentration

Appendix 4 – Hazardous Waste Classification procedure

Hazardous Waste Classification

The methodology for waste classification is described under the Hazardous Waste Assessment Framework for Contaminated Soils⁽⁶⁾. The methodology has been followed and the outcome is described as follows:

The excavated soils represent a Directive waste under the Waste Framework Directive and a Controlled Waste under the UK Waste Management legislation for household, commercial and industrial waste, as a result the excavated soils represent a potential hazardous waste.

Under the European Waste catalogue (EWC)⁽⁷⁾ the arising soils from the underpass excavation fit within the 17 05 03 category (soil including excavated soil from contaminated sites - containing dangerous substances), however this waste is considered a "Mirror" entry, so it is regarded as a hazardous waste only if the dangerous substances are present above threshold concentrations.

In order to identify the composition of the excavated soil (waste), references to information such as desk studies or historical data has to be checked in order to identify the possible sources of contamination on site. It is important to mention that when undertaking a hazardous waste classification all the contaminants have to be evaluated regardless of their potential risk, since a hazardous waste classification is based on hazard and not on risk. In order to identify the associated risk phrases to each contaminant present in the excavated soils the Approved Supply List (ASL)⁽⁸⁾ has been consulted

Based on the characterisation of the waste, the hazardous properties were identified as H1 to H14.

Hazardous Waste Assessment Methodology

There is a series of steps involved in determining if contaminated soil and other wastes arising from the remediation of contaminated land, is hazardous or non-hazardous waste, which is common to all wastes and described in more detail in TG WM2(1). The steps are as follows:

- Step 1 Decide if it is controlled or Directive waste
- Step 2 Decide if it is a domestic waste
- Step 3 Identify wastes in the EWC catalogue
- Step 4 Identify the composition of waste
- Step 5a Identify the risks phrases that apply to each contaminant in the waste. The Approved Supply List (ASL) should be used to give all the risk phrases for substances in the waste. If the substance is not in the ASL, then Safety Data Sheets (SDS) or other peer reviewed data using the Approved Classification and Labelling Guide (12) should be used to determine the risk phrases. If there is no data available then there is likely to be a requirement for testing (see Step 5b).

Identify the hazardous properties and relevant threshold concentrations for each contaminant

Step5b Test the waste to determine if it possesses any hazardous properties in cases where substances identified in Step 4 are not on ASL or where SDS are not available.

Test for flash point (flammable) and pH (irritant/corrosive), where appropriate

Step 6 Record the threshold concentrations and relevant hazards concentrations for each component

The methodology has been followed and the outcome is described as follows:

The excavated soils represent a Directive waste under the Waste Framework Directive and a Controlled Waste under the UK Waste Management legislation for household, commercial and industrial waste; as a result the excavated soils represent a potential hazardous waste.

Under the European Waste catalogue (EWC) the arising soils from the hospice excavation fit within the 17 05 03 category (soil including excavated soil from contaminated sites - containing dangerous substances), however this waste is considered a "Mirror" entry, in which case it is regarded as a hazardous waste only if the dangerous substances are present above threshold concentrations.

In order to identify the composition of the excavated soil (waste) reference to information such as desk studies, historical data and ground investigations has to be checked in order to identify the possible sources of contamination on site. It is

important to mention that when undertaking a hazardous waste classification all the contaminants have to be evaluated regardless of their potential risk, since a hazardous waste classification is based on hazard and not on risk. In order to identify the associated risk phrases to each contaminant present in the excavated soils the Approved Supply List (ASL) has been consulted

Based on the characterisation of the waste the hazardous properties were identified as H1 to H14. After assessment of threshold concentrations and relevant associated hazards it can be stated that the excavated soils at St. Margaret's Hospice fall within the H14 and H5 hazardous properties.

Table 6. Waste Classification of arising soils from excavation works

				1	l .		1	R39/23/25	R39/26/28									1	r	1									I
							R65	R39	R39																				R50-53
							R20,21,22	R48/23/25			R49																		R51-53
			R8			R36/38	R48	R23,24,25	R26,27,28		R45	R40	R34	R35	Toxic	for reprodu	iction	R46	R68			R50	R50-53	R51-53	R52-53	R52	R53	R59	R52-53
Determinand	Maximum	Explosive	Oxidising	ly Flamma	Flammable	Irritant	Harmful	Toxic		Ca	arc Cat 1 or	Carc Cat 3	Corrosive		Infectious	R60/R61	R62/63	Mutagenic	Mutagenio	2		Ecotoxic	TOTAL						
	Value	H1	H2	H3A	H3B	H4	H5	H6 (H5)	H6 (H5)		H7	H7	H8(H4)	H8(H4)	H9	H10	H10	H11	H11	H12	H13	H14							
Arsenic	0.0031							0.0031															0.0031						
Cadmium	0.0001						0.0001	0.0001			0.0001												0.0001						
Chromium	0.0145		0.0145			0.000	0.000	0.0145			0.0145			0.0145									0.0145						
Copper Lead	0.023 0.039					0.023	0.023									0.039	0.039						0.0230						
Mercury	0.00002						0.039		0.00002							0.039	0.039						0.0000						
Nickel	0.0002						0.0097		0.00002			0.0097											0.0097						
Selenium	0.00003						0.0001	0.00003				0.0001											0.0000						
Zinc	0.0595					0.0595																	0.0595						
Aluminium	1.9915																												
PCB	0.0000059																						0.0000						
Asbestos	Not Detected																												
PAHs																													
Acenaphthene	0.0011											-																	
Acenaphthylene	0.00012																												
Anthracene	0.003																												
Benzo (a) anthracene	0.0044										0.0044					0.0000		0.0036					0.0044						
Benzo (a) pyrene Benzo (b/k) fluoranthe	0.0036 0.0054										0.0036					0.0036		0.0036					0.0036						
Benzo (ghi) perylene	0.0054										0.0054												0.0054						
Chrysene	0.0019										0.004								0.004				0.0040						
Dibenzo (ah) anthrace											0.0004								0.004				0.0006						
Fluoranthene	0.0095								1 1																				
Fluorene	0.00088																												
Indeno (123-cd) pyren	0.0019																												
Naphthalene	0.00027						0.00027																0.0003						
Phenanthrene	0.0064																												
Pyrene	0.008																												
cresols xylenols	0.000001 0.000001							0.000001					0.000001											0.000001					
phenol	0.00001							0.00001					0.000001											0.000001					
TPHs	0.00001							0.00001					0.00001																
Total TPH	0.0897						0.0897				0.0897																		
Aliphatic	0.0007						0.0001				0.0001																		
C8-C10	0.0001				1		0.0001		1 1		0.0001									1				1	1				1
C10-C12	0.0001						0.0001				0.0001																		
C12-C16	0.0004						0.0004				0.0004																		
C16-C21	0.0012						0.0012				0.0012																		
C21-C35	0.0043						0.0043				0.0043																		
Aromatic																													
C8-C10	0.0001						0.0001				0.0001								L	I					l				
C10-C12	0.0001						0.0001		+ + + + + + + + + + + + + + + + + + +		0.0001																		
C12-C16 C16-C21	0.0001 0.0004						0.0001		┝───┝		0.0001																		
C16-C21 C21-C35	0.0004						0.0004		╂───┼		0.0004																		
021-000	0.0000						0.0000		<u> </u>		0.0000								-	-									-
Total (or greatest)							0.16917	0.017742	0.00002		0.0897	0.0097	0.000012	0.0145		0.039	0.039	0.0036	0.004	1			0.1672	0.000001					0.668944
												,												,					
Threshold		n/a	≥5%			≥20%	≥25%	≥3%	≥0.1%		≥0.1%	≥1%	≥5%	≥1%		≥0.5%	≥5%	≥0.1%	≥1%	1		≥25%	≥0.25%	≥2.5%	≥25%	≥25%	≥25%	≥0.1%	1
Exceeded (y/n)		-	N				N	N	N		N	N	N	N		N	N	N	N	1			N	N				-	N
															· · · · · ·			r	r		·		C					n	I

ADDITIVE CASES

	Risk Phrases
Arsenic COMPOUNDS	T:R23/25 N:R50,53
Cadmium oxide	Carc Cat 2: R49 T:R48/23/25 Xn:R22 N: R50-53
Chromium trioxide	O: R8 Carc Cat 1:R49 (Carc Cat 2: R49) T:R25 C:R35 R43 N:R50,53
Copper sulphate	Xn:R22 Xi:R36/38 N:R50,53
	Repr Cat 1: R61, Repr Cat 3: R62 Xn:R20/22 R33 N: R50,53
Mercury, inorganic cor	T+:R26/27/28 R33 N:R50,53
Nickel	Carc Cat 3: R40 Xn: R22 R43 N:R50,53
Selenium	T:R23/25 R33 N:R50,53
Zinc sulphate	Xi:R36/38 N:R50,53
Aluminium	
PCB	R33 N:R50,53
Asbestos	Carc Cat 1: R45 T:R48/23
PAHs	
Acenaphthene	
Acenaphthylene	
Anthracene	
Benzo (a) anthracene	Carc Cat 2: R45 N: R50,53
	Carc Cat 2: R45 Muta Cat 2: R46 Repr Cat 2: R60,61 N:R50,53
	Carc Cat 2: R45 N: R50,53
Benzo (ghi) perylene	
	Carc Cat 2: R45 Muta Cat 3: R68 N:R50,53
Dibenzo (ah) anthrace	Carc Cat 2: R45 N:R50,53
Fluoranthene	
Fluorene	
Indeno (123-cd) pyren	
	Xn:R22 N:R50,53
Phenanthrene	
Pyrene	
cresols	T:R24/25 C:R34
xylenols	T:R24/25 C:R34 N:R51.53
phenol	T:R24/25 C:R34
prienor	1.1.24/20 0.1.04
TPHs	
Total TPH	Carc Cat 2: R45 Xn:65